



## **WORKING PAPER NO. 416**

### ***Demand Reduction in Multi-Object Auctions with Resale: An Experimental Analysis***

**Marco Pagnozzi and Krista J. Saral**

**October 2015**



**University of Naples Federico II**



**University of Salerno**



**Bocconi University, Milan**



## **WORKING PAPER NO. 416**

# ***Demand Reduction in Multi-Object Auctions with Resale: An Experimental Analysis***

**Marco Pagnozzi\* and Krista J. Saral\*\***

### **Abstract**

We analyze the effects of different resale mechanisms on bidders' strategies in multi-object uniform-price auctions with asymmetric bidders. Our experimental design consists of four treatments: one without resale and three resale treatments that vary the information available and the bargaining mechanism in the resale market. The presence of a resale market induces demand reduction by high-value bidders and speculation by low-value bidders, thus affecting the allocation of the objects on sale. The magnitude of these effects, however, depends on the form of the resale market. Features of the resale market that tend to increase its efficiency result in lower auction efficiency and seller's revenue. We also show that, without resale, asymmetry among bidders reduces demand reduction.

**Keywords:** multi-object auctions, resale, asymmetric bidders, bargaining, economic experiments.

**JEL Classification:** D44; C90.

**Acknowledgements:** We would like to thank Ciro Avitabile, Vincent Crawford, Georgia Kosmopoulou, Dan Levin, Nicola Persico, Tim Salmon, Anastasia Semykina, the editor and the referees for extremely helpful comments, as well as seminar participants at the universities of Cambridge, Padova, Verona and Milan Bicocca, the ASFEE Conference, the ESA conferences in Chicago, Luxembourg, and Zurich, the CSEF-IGIER Symposium on Economics and Institutions, the 2nd EIEF-UNIBO Workshop on Industrial Organization, the NERI Workshop, the Workshop on Economics of Conflict and Cooperation in Bergamo, the Swiss IO Day, and the Brazilian Conference Series on Public Procurement. We would also like to thank Svetlana Pevnitskaya and members of the xs/fs group for use of the laboratory at Florida State University, and Webster University Geneva for funding this project.

\* Università di Napoli Federico II and CSEF. Postal address: Department of Economics and CSEF, Università di Napoli Federico II, Via Cintia (Monte S. Angelo), 80126 Napoli, Italy. Email: pagnozzi@unina.it.

\*\* George Herbert Walker School of Business and Technology. Postal address: George Herbert Walker School of Business and Technology, Webster University Geneva, Route de Collex 15, CH-1293 Bellevue, Switzerland. CNRS-GATE Lyon St Etienne. Email: kjsaral@webster.ch.



## **Table of contents**

*1. Introduction*

*2. Model and Theoretical Predictions*

2.1. Auction without Resale

2.2. Auction with Resale

*3. Experimental Design*

*4. Experimental Results*

4.1. Strong Type Bidding

4.2. Weak Type Bidding

4.3. Efficiency and Seller's Revenue

4.4. Resale Market

*5. Conclusions*

*References*

*Appendix*



## 1. Introduction

Auctions are often characterized by the possibility of resale by winning bidders, which may dramatically alter the outcome from what would have been observed without resale. U.S. Treasury Bills and the Regional Greenhouse Gas Initiative (RGGI) program to sell CO<sub>2</sub> allowances are two economically relevant examples of auctions with an active resale market. Resale was explicitly forbidden in the first U.S. and European spectrum auctions, but since 2003 in almost all spectrum auctions bidders are allowed to trade the licenses acquired. It is now relatively common to observe small bidders winning and reselling to larger ones.<sup>1</sup> This change in policy was intended to favour a more efficient allocation of the spectrum among its users.

Post-auction resale may emerge because of bidders' strategic behavior in the auction. Specifically, in multi-object auctions bidders have an incentive to reduce demand — i.e., bid less than their valuations for marginal units, in order to reduce the auction price for inframarginal units.<sup>2</sup> There is substantial experimental evidence of demand reduction by symmetric bidders in auctions without resale (e.g., Kagel and Levin, 2001, 2005; List and Lucking-Reiley, 2000; Engelmann and Grimm, 2009). Moreover, Weber (1997), Wolfram (1998), and Wolak (2003) empirically show that demand reduction affected several FCC spectrum auctions, as well as the UK and the California electricity markets; while Klemperer (2004) describes demand reduction strategies in the 1999 German and the 2000 Austrian spectrum auctions.<sup>3</sup>

Demand reduction reduces the seller's revenue and may result in an inefficient allocation of the objects on sale, in which case bidders will be willing to trade after the auction if they are allowed to do so. The possibility of resale, however, may exacerbate bidders' incentive to reduce demand, since it provides them with a chance to acquire a unit that they do not win in the auction.<sup>4</sup> In addition, the presence of a post-auction resale market may induce low-value bidders to speculate by bidding aggressively, which further increases the likelihood of an inefficient auction allocation.

The recent empirical literature on single-object auctions with resale shows that subjects integrate the strategic effects of a resale market in their bidding behavior (Haile, 2001; Georganas, 2011; Lange *et al.*, 2011; Saral, 2012). Much less is known, however, about bidder's actual behavior in more complex auction environments with multiple objects on sale and resale. Specifically, it is unclear whether the presence of a resale market helps correct the inefficiencies resulting from demand reduction, or if it increases bidders' strategic behavior, thus resulting in a more inefficient auction allocation that may not be corrected by resale.

---

<sup>1</sup>For example, in the UK 3.4 GHz auction, two small bidders, Red Spectrum and Public Hub, won one license each and resold them to Pacific Century Cyberworks, a much larger company that was considered to have the highest valuation for the licenses on sale in the auction but chose not to outbid its competitors (Pagnozzi, 2010).

<sup>2</sup>This is the same incentive that a standard monopsonist has to acquire a lower number of units to reduce the market price. For theoretical analysis of demand reduction, see e.g. Wilson (1979) and Ausubel and Cramton (1998).

<sup>3</sup>According to Milgrom (2004), “[t]he issue of extreme price equilibria is plainly of great practical importance.”

<sup>4</sup>See Pagnozzi (2009, 2010). Jehiel and Moldovanu (2000), Haile (2003), Garratt and Tröger (2006), and Garratt *et al.* (2009) analyze similar effects in single-object auctions.

In this paper, we address the following questions: How does the possibility of resale in multi-object auctions affect bidders' strategies, efficiency and the seller's revenue? Should resale be allowed? If so, how should the resale market be structured? A combination of theoretical and experimental analysis allows us to analyze actual subjects' behavior under different resale conditions and compare it with the theoretical predictions.<sup>5</sup>

We consider a uniform-price auction with two identical units on sale and two asymmetric bidders, one strong and one weak. The strong bidder has a higher valuation and demands both units; the weak bidder has a lower valuation and demands only one unit.<sup>6</sup> Considering bidders with different characteristics allows us to distinguish the different bidding strategies that they adopt in the auction (i.e., demand reduction by strong bidders and speculation by weak bidders), and the different effects that the presence of a resale market has on these strategies.

Actual resale markets take on a variety of forms, including different formal trading mechanisms as well as informal bargaining. Since bidders' ability to trade depends on the characteristics of the resale market, different characteristics are likely to have different effects on bidders' strategies. In our theoretical environment resale takes place through a post-auction bargaining procedure in which bidders share the gains from trade in the resale market. Many different resale mechanisms are consistent with this set-up, which allows us to obtain uniform theoretical predictions across the experimental treatments.

Our controlled laboratory experiments consist of four treatments: No Resale, Complete Information Resale, Incomplete Information Resale, and Bargain. In the no resale treatment subjects participated in an ascending auction without resale. The complete information and incomplete information resale treatments included a secondary market where one bidder was randomly chosen to make a take-it-or-leave-it offer.<sup>7</sup> In the first of these treatments, subjects were given complete information regarding the competitors' values in the resale market, while in the second, information was restricted to the distribution of the competitors' values. In the bargain treatment, information continued to be restricted to the distribution of values, but both bidders were allowed to make multiple offers and to communicate through computerized chat in a resale stage.<sup>8</sup> While the complete and incomplete information resale treatments consider a static and more structured resale mechanism, the bargain treatment replicates a more flexible,

---

<sup>5</sup>We use experiments due to the difficulty of observing bidders' values, controlling whether resale is possible, and controlling the form of the resale market with field data. While our experiments allow a causal examination of the impact of resale on behavior, they do so in an artificial and simplified context. We discuss these limitations in the conclusions.

<sup>6</sup>For example, in an auction for geographically differentiated mobile phone licenses, a strong bidder can be interpreted as an incumbent operator who aims at acquiring a nationwide license, while a weak bidder can be interpreted as a new and smaller entrant, possibly interested only in a local license, or even as a pure speculator.

<sup>7</sup>This resale mechanism was analyzed by Calzolari and Pavan (2006).

<sup>8</sup>We are the first to implement an unstructured bargaining game for a post-auction resale market. Feltovich and Swierzbinski (2011) use a similar approach for cheap talk. Our treatment is based on the classic structure of early bargaining experiments (e.g. Roth and Malouf, 1979) where anonymous participants were allowed to freely communicate. We also vary the information that participants have about each other's payoffs as in Roth and Murningham (1982). For experimental surveys of communication see Crawford (1998) and of bargaining see Roth (1995).



and arguably more realistic, bargaining procedure.

In the baseline treatment without resale, consistent with the theoretical predictions, asymmetry among bidders' valuations makes demand reduction less attractive (because it is more costly to lose an object for a bidder with a higher valuation, and less costly to outbid a competitor with a lower valuation). Specifically, strong bidders drop out at low prices with much lower frequency when their valuation is relatively high.<sup>9</sup>

Our main result is that, regardless of how we implement the resale market and consistent with the theoretical predictions, resale induces strong bidders to increase demand reduction. Indeed, in all resale treatments strong bidders tend to drop out at low prices regardless of their valuations, and they do so significantly more than without resale. This suggests that with resale high-value bidders prefer to allow low-value ones to win one of the objects and then try to acquire it in the resale market, rather than outbid them. However, the level of demand reduction depends on the form of the resale market: in the incomplete information resale treatment strong bidders reduce demand less than in the other resale treatments, arguably because of the higher uncertainty due to a less flexible trading mechanism with lower information.

Weak bidders bid up to their value without resale and the addition of a resale market significantly increases their bids, because winning the auction has the additional option value of providing an opportunity to resell (e.g., Haile, 2003).<sup>10</sup> Similar to the response of strong bidders, the degree of speculation by weak bidders depends on the specific structure of the resale market. Weak bidders are significantly more aggressive in the complete information resale treatment than in the other resale treatments.

It is often argued that resale after an auction should be allowed because it increases efficiency by allowing bidders to trade if they are willing to do so in the presence of gains from trade (e.g., Mankiw, 2007), but our analysis suggests this may not always be the case. Although resale does increase efficiency after the auction, it also increases the level of demand reduction which reduces auction efficiency below what is observed without resale. Moreover, the net effect of resale on efficiency is ambiguous: resale increases final allocative efficiency only in the complete information and bargain treatments. Final efficiency in the incomplete information and no resale treatments is similar.

The net effect of resale on revenue is also ambiguous. In theory, allowing resale should always reduce the seller's revenue due to demand reduction by strong bidders. Our experimental results, however, indicate that resale increases the seller's revenue when strong bidders do not reduce demand since weak bidders bid more aggressively with resale, which raises the auction price.

---

<sup>9</sup>This complements previous experimental results on demand reduction by symmetric bidders without resale (Alsemgeest *et al.*, 1998; Kagel and Levin, 2001, 2005; Engelmann and Grimm, 2009; Goeree *et al.*, 2013).

<sup>10</sup>Weak bidders bidding up to their value without resale parallels experimental results in single-object ascending auctions (e.g., Coppinger *et al.*, 1980; Kagel *et al.*, 1987; and see Kagel, 1995, for a comprehensive overview), and confirms the robustness of value bidding in a multi-object ascending auctions (McCabe *et al.*, 1990). See Kagel and Levin (2011) and Kwasnica and Sherstyuk (2012) for recent surveys of experimental results in multi-object auctions. Weak bidders speculating with resale mirrors the experimental results for single-object auctions (Georganas, 2011; Georganas and Kagel, 2011).

On balance, the seller’s revenue without resale is similar to the revenue in the complete and incomplete information resale treatments, but significantly higher than in the bargain treatment.

Our paper contributes to the recent experimental literature on auctions with resale. The first experiments by Georganas (2011), Lange *et al.* (2011), and Saral (2012) focus on the effects of resale on bidding behavior in single-object auctions, while Georganas and Kagel (2011) and Jog and Kosmopoulou (2014) consider asymmetric bidders in single-object auctions. For multi-object auctions, Filiz-Ozbay *et al.* (2015) compare Vickrey auction and independent second-price auctions, in the presence of complementarities in bidders’ valuations, and focus on the effects of a specific resale mechanism where the auction winner makes take-it-or-leave-it offers to the losers, separately for each object acquired. Consistent with our results, the authors show that resale reduces auction efficiency but, after resale, second-price auctions are as efficient as Vickrey auctions. Since Filiz-Ozbay *et al.* (2015) consider independent second-price auctions, there is no demand reduction in their environment. In contrast to all previous studies, we consider the effects of a range of post-auction resale mechanisms, and focus on demand reduction strategies in multi-object auctions.

The rest of the paper is organized as follows. Section 2 presents the theoretical benchmark for our experiments. Section 3 discusses the experimental design, and Section 4 presents the experimental results. Specifically, Sections 4.2 and 4.1 show bidding behavior by strong and weak bidders respectively, Section 4.3 discusses efficiency and the seller’s revenue, and Section 4.4 analyzes subjects’ behavior in the resale market. Finally, Section 5 concludes. The appendices provide additional theoretical analysis and experimental materials.

## 2. Model and Theoretical Predictions

We construct the simplest possible model that allows us to experimentally investigate the effects of resale on bidding strategies by asymmetric bidders, and on their incentives to reduce demand and speculate.

*Auction.* There is a (sealed-bid) uniform-price auction for 2 units of an identical good, with no reserve price (footnote 22 discusses the effect of a positive reserve price): the 2 highest bids are awarded the units; and the winner(s) pay a price equal to the 3<sup>rd</sup>-highest bid for each unit won. Bidders only observe the auction price, and not the opponents’ bids, at the end of the auction. We consider a uniform-price auction because it is the auction mechanism in which the incentive to reduce demand arises more clearly and because it is widely used to allocate multiple objects.<sup>11</sup> The qualitative results of the analysis, however, also hold for any mechanism to allocate multiple units in which players face a trade-off between winning more units and paying lower prices. The auction may be followed by a resale market.

*Bidders and Valuations.* There are 2 risk-neutral asymmetric bidders. Bidders differ both in the

---

<sup>11</sup>Of course, the uniform-price auction is not an optimal mechanism in our context, neither with resale nor without resale.

number of units that they demand, and in their valuations for those units. Specifically, bidder  $S$ , the *strong* bidder, demands 2 units and has valuation  $v_S \sim U[\underline{v}_S; \overline{v}_S]$  for each unit on sale (i.e., he has flat demand);<sup>12</sup> bidder  $W$ , the *weak* bidder, demands 1 unit only and has valuation  $v_W \sim U[\underline{v}_W; \overline{v}_W]$  for that unit. Bidders are privately informed about their valuations, which are independent. We assume that  $\underline{v}_S \geq \overline{v}_W$ , implying that bidder  $S$  always has a higher valuation than bidder  $W$ , and that bidders know the ex-post efficient allocation of the units on sale before the auction. For simplicity, we also assume that bidder  $W$  cannot win more than 1 unit in the auction, even if resale is allowed.<sup>13</sup> Hence, bidder  $S$  submits two bids in the auction (which may be different) and bidder  $W$  submits one bid only.

Our assumption on bidders' valuations ensures that in our experiments bidders know the role they will have in the resale market when they bid in the auction — i.e., whether they will have a chance to buy or sell in the resale market — allowing us to focus on the different bidding strategies of the two types of bidders and on how these strategies are affected by the possibility of resale. The assumption also implies that bidders know there are gains from trade in the resale market if  $W$  wins a unit.

*Resale Market.* When resale is allowed after the auction, if bidder  $W$  wins a unit he can resell it to bidder  $S$ . In contrast to previous experiments on auctions with resale that assume different and more structured resale markets,<sup>14</sup> we consider resale through a general bargaining procedure between bidders. We believe that this is a more realistic representation of many real-life situations in which bidders attempt to trade after an auction but do not follow a formal trading mechanism (e.g., because no bidder has the bargaining power to impose his preferred trading mechanism).

Rather than analyzing each bargaining mechanism used in our experiment, we provide a simple framework that captures the main elements of various resale mechanisms in which both bidders expect to obtain some share of the (expected) gains from trade in the resale market. The actual gains from trade in the resale market are  $v_S - v_W$ , since  $W$ 's outside option when he trades in the resale market is equal to his valuation, while  $S$ 's outside option is zero. We assume that bargaining in the resale market results in  $S$  obtaining a share  $\alpha$  of the gains from trade and  $W$  obtaining a share  $1 - \alpha$  of the gains from trade.<sup>15</sup> This bargaining outcome follows

<sup>12</sup>All our qualitative results also hold in the presence of complementarities, although bidder  $S$ 's incentive to reduce demand is lower in this case if there is a chance that he may not manage to acquire the second unit in the resale market.

<sup>13</sup>We chose to restrict bidder  $W$  to single-unit demand to create a simple experimental environment where subject confusion is unlikely, thus eliminating potential confounding effects. This also facilitates the comparison between the weak bidders' behavior with and without resale. Even if bidder  $W$  can win 2 units when resale is allowed, it is an equilibrium for both bidders to reduce demand, as in our model. See footnote 21.

<sup>14</sup>Georganas (2011) use a secondary auction for the resale market, while Georganas and Kagel (2011) and Filiz-Ozbay *et al.* (2012) utilize take-it-or-leave-it offers by the auction winner. Lange *et al.* (2011) and Saral (2012) assume automatic transfers to bidders with higher valuations.

<sup>15</sup>We assume that bidders manage to trade when it is common knowledge that there are gains from trade and, hence, that the resale market is efficient. In bargaining with incomplete information, efficiency is possible when players' valuations have non-overlapping supports (e.g., Ausubel *et al.*, 2002), as in our model.

from bidders trading at a resale price

$$r \equiv v_W + (1 - \alpha)(v_S - v_W) = \alpha v_W + (1 - \alpha)v_S,$$

and it can be interpreted as a reduced-form representation of the final outcome of various different trading mechanisms. Our qualitative results are robust to many alternative models of the resale market and hold for any sharing  $\alpha < 1$ .

In our experiments, we consider different bargaining mechanisms for the resale market (see Section 3). In one mechanism, if bidder  $W$  wins a unit in the auction, bidders are allowed to freely bargain over the resale price. In another mechanism, one of the two bidders, chosen randomly, is given the possibility of making a take-it-or-leave-it offer to the other bidder (Calzolari and Pavan, 2006).<sup>16</sup> In all of these mechanisms, both bidders expect to obtain some share of the gains from trade in the resale market, which is the feature that drives all our theoretical results. In order to show that our qualitative results do not hinge on the resale market being fully efficient, in Appendix A we analyze a resale market with incomplete information in which one bidder is randomly selected to make a take-it-or-leave-it offer, corresponding to our “incomplete information” experimental treatment.

*Bidding Strategies.* There is *demand reduction* if a bidder bids less than his valuation for a unit, while there is *speculation* if a bidder bids more than his valuation for a unit. In a uniform-price auction, bidder  $S$  may find it profitable to reduce demand and bid less than his valuation for the second unit in order to pay a lower price for the first unit, thus obtaining a higher profit. The logic is the same as the standard textbook logic for a monopsonist withholding demand: buying an additional unit increases the price paid for the first, inframarginal, units. Moreover, when resale is allowed, bidder  $W$  may find it profitable to speculate and bid more than his valuation in the auction, if he expects to resell the item.

Because our model has 2 units on sale and a total demand for 3 units, to characterize equilibrium bidding strategies it will be sufficient to describe  $W$ ’s bid for one unit, and  $S$ ’s bid for the second unit. The lowest of these two bids will be the auction price, and either  $S$  will win both units on sale at a price equal to  $W$ ’s bid, or the two bidders will win one unit each at a price equal to  $S$ ’s bid. When bidder  $W$  wins a unit, the auction allocation is inefficient.

## 2.1. Auction without Resale

In an auction without resale, it is a weakly dominant strategy for bidder  $W$  to bid his valuation for a unit — i.e.,  $v_W$ . Given this strategy, bidder  $S$  can outbid  $W$  and win two units at an expected price  $\mathbb{E}[v_W]$ , or he can reduce demand and bid 0 for the second unit, thus winning one

---

<sup>16</sup>With complete information, this second resale mechanism, in which in expectation bidders obtain  $\frac{1}{2}$  of the gains from trade in the resale market, is a special case of our class of bargaining mechanisms, when  $\alpha = \frac{1}{2}$ .

unit only at price 0.<sup>17</sup> Therefore, bidder  $S$  prefers to reduce demand if and only if

$$v_S > 2(v_S - \mathbb{E}[v_W]) \quad \Leftrightarrow \quad v_S < 2\mathbb{E}[v_W].$$

When resale is not allowed, bidder  $S$ 's incentive to reduce demand in the auction is lower when he has a relatively high valuation, because reducing demand and not winning the second unit is more costly when that unit is more valuable, or when he expects bidder  $W$  to have a low valuation and hence to bid less aggressively, because outbidding bidder  $W$  to win the second unit is less costly. Accordingly, without resale, if  $v_S < 2\mathbb{E}[v_W]$  bidder  $S$  and bidder  $W$  win one unit each and the auction price is equal to 0; if  $v_S > 2\mathbb{E}[v_W]$  bidder  $S$  wins both units and the auction price is equal to  $v_W$ .

## 2.2. Auction with Resale

When resale is possible, a player's "willingness to pay" for a unit in the auction is represented by the price at which he expects to buy or sell a unit in the resale market.

By assumption, if bidder  $W$  wins a unit in the auction, he obtains an actual surplus equal to  $(1 - \alpha)(v_S - v_W)$  in the resale market. Therefore, bidder  $W$  bids

$$v_W + (1 - \alpha)\mathbb{E}[v_S - v_W | v_W] = \alpha v_W + (1 - \alpha)\mathbb{E}[v_S]$$

for a unit on sale in the auction.<sup>18</sup> Notice that this can be interpreted as  $\mathbb{E}[r | v_W]$ , the price at which bidder  $W$  expects to sell to bidder  $S$  in the resale market. Bidder  $W$  speculates because of the option to resell to bidder  $S$  and bids higher than his valuation for a unit, and hence higher than without resale.

Since bidder  $W$  bids his expected resale price in the auction, bidder  $S$  has a choice between two alternatives. First, bidder  $S$  can outbid bidder  $W$  and win 2 units in the auction at an expected auction price equal to

$$\mathbb{E}[\mathbb{E}[r | v_W]] = \alpha\mathbb{E}[v_W] + (1 - \alpha)\mathbb{E}[v_S],$$

thus obtaining an expected profit equal to

$$2(v_S - \alpha\mathbb{E}[v_W] - (1 - \alpha)\mathbb{E}[v_S]). \quad (2.1)$$

Second, bidder  $S$  can reduce demand and bid zero for the second unit in the auction, thus winning one unit at price 0 in the auction and then buying the second unit from bidder  $W$  in

---

<sup>17</sup>Of course, reducing demand but bidding a strictly positive price is never an optimal strategy.

<sup>18</sup>If  $W$  wins a unit in the auction at price  $p$ , he obtains an expected profit equal to  $v_W - p + (1 - \alpha)\mathbb{E}[v_S - v_W | v_W]$ ; while if  $W$  loses the auction, he obtains 0. So he bids a price such that his profit from winning is equal to zero.

resale market at an expected resale price equal to

$$\mathbb{E}[r|v_S] = \alpha \mathbb{E}[v_W] + (1 - \alpha) v_S.$$

In this case,  $S$  obtains an expected total profit equal to<sup>19</sup>

$$\underbrace{v_S - 0}_{\text{auction profit}} + \underbrace{v_S - \mathbb{E}[r|v_S]}_{\text{resale profit}} = (1 + \alpha) v_S - \alpha \mathbb{E}[v_W]. \quad (2.2)$$

Comparing (2.1) and (2.2), bidder  $S$  prefers to reduce demand in the auction when resale is allowed if and only if

$$(1 - \alpha)(2\mathbb{E}[v_S] - v_S) + \alpha \mathbb{E}[v_W] > 0 \quad \Leftrightarrow \quad (1 - \alpha)(\underline{v_S} + \bar{v_S} - v_S) + \alpha \mathbb{E}[v_W] > 0. \quad (2.3)$$

Since this inequality is always satisfied for every  $\alpha$  and for every  $v_S$ , bidder  $S$  prefers to reduce demand when resale is allowed.<sup>20</sup> Basically, bidder  $S$  is willing to bid a much lower price in the auction because of the option to buy in the resale market. And demand reduction allows bidder  $S$  to win 1 unit at price 0 in the auction and then purchase the other unit from bidder  $W$  at price  $r$  in the resale market, rather than pay bidder  $W$ 's expected resale price for both units in the auction.<sup>21</sup> The first option is more attractive than the second (unless bidder  $S$  expects the resale price to be much higher than bidder  $W$ , which can be the case when  $v_S$  is very high compared to its ex-ante expected value — see footnote 20 — but this never happens when bidder  $S$ 's valuation is uniformly distributed).<sup>22</sup>

As a result, when resale is allowed,  $S$  and  $W$  win one unit each and then trade in the resale market. The auction price is equal to 0. (Of course, this can also be interpreted as tacit collusion among bidders, intended to reduce the seller's revenue.)

Summing up, the theoretical predictions of the model that we test using experimental methodology are the following.

---

<sup>19</sup>Notice that bidder  $S$ 's expected profit from resale can also be interpreted as  $\alpha \mathbb{E}[v_S - v_W|v_S]$ , his share of the expected gains from trade in the resale market.

<sup>20</sup>More generally — i.e., when bidders' valuations are not necessarily uniformly distributed — a sufficient (but not necessary) condition for bidder  $S$  always preferring to reduce demand when resale is allowed is that  $2\mathbb{E}[v_S] > v_S$ .

<sup>21</sup>If bidder  $W$  can win 2 units with resale, there is still a zero-price equilibrium with joint demand reduction, in which bidder  $W$  bids  $\mathbb{E}[r|v_W]$  for the first unit and zero for the second, and bidder  $S$  bids  $v_S$  for the first unit and zero for the second. Clearly, bidder  $W$  has no incentive to deviate since he cannot obtain positive profits by outbidding bidder  $S$ , and bidder  $S$  faces the same trade off as in our model and has no incentive to deviate if and only if condition (2.3) is satisfied.

<sup>22</sup>Our qualitative results do not hinge on the absence of a reserve price, since bidder  $S$  has an incentive to reduce demand even if he has to pay a strictly positive reserve price. For example, if the seller chooses the optimal reserve price without resale (which is equal to 30, a take-it-or-leave-it offer to bidder  $S$ ), when  $\alpha = \frac{1}{2}$  bidder  $W$  is willing to pay the reserve price and resell to bidder  $S$  if his value is higher than 20. Therefore, exactly as in our model, with resale bidder  $S$  prefers to reduce demand and win 1 unit at the reserve price, rather than outbid bidder  $W$  to win 2 units at the expected reserve price. (The reserve price may be so high that it is unprofitable for bidder  $W$  to win the auction, but sellers often lack the information and the commitment power to set high reserve prices.)

**Result 1.** *Without resale, bidder  $W$  bids  $v_W$  and bidder  $S$  reduces demand if and only if  $v_S$  is sufficiently low.*

**Result 2.** *With resale, bidder  $W$  bids above  $v_W$  and bidder  $S$  always reduces demand.*

**Result 3.** *The allocation of the units on sale in the auction is more efficient without resale than with resale. The final allocation is more efficient with resale than without resale.<sup>23</sup>*

**Result 4.** *The expected seller’s revenue is lower with resale than without resale.*

### 3. Experimental Design

The experiment was designed around three primary objectives: (i) analyze bidding behavior in uniform-price multi-object auctions with asymmetric bidders and no resale; (ii) analyze how post-auction resale between bidders affects their bidding strategies, efficiency, and the seller’s revenue; (iii) investigate how bidders trade in the resale market, and how their strategies are affected by different resale mechanisms.

We implemented four treatments, one benchmark treatment without resale, and three with different resale mechanisms. The resale mechanisms were designed to evaluate the effects of different levels of information and different trading procedures. Each session of the experiment consisted of a single treatment, and each subject participated in a single session. Subjects were randomly assigned to either the role of weak or strong bidder for the duration of the experiment.

In all treatments, each period began with an ascending clock uniform-price auction for two units of a hypothetical good.<sup>24</sup> Each auction always had 1 strong and 1 weak bidder. The strong bidder was allowed to purchase up to 2 units, and randomly drew his private valuation for each unit from a uniform distribution on the range  $[30, 50]$ . The weak bidder could purchase 1 unit, and randomly drew his private valuation from a uniform distribution on the range  $[10, 30]$ . Throughout the experiment, the strong bidder was referred to as a 2-unit bidder and the weak bidder as a 1-unit bidder to minimize labeling effects. During the auction each bidder was given information about the distribution of his competitor’s valuation and the number of units he demanded.

Bidders participated in the auction through a computer interface with a bid clock gradually increasing from 0 in increments of 1, which indicated the auction price for a unit. To bid in the auction, subjects chose to “drop out” when the clock reached a price at which they wanted to exit the auction. The auction ended as soon as one bidder dropped out, and the auction price paid for each unit was equal to the dropout bid. If neither subject dropped out, the auction ended at price 50, and the units were awarded randomly. If both subjects dropped out simultaneously,

---

<sup>23</sup>The final allocation is always efficient in our stylized theoretical model and should be efficient in the experimental treatments with complete information and with free bargaining, but it is not necessarily efficient in the treatment with incomplete information and take-it-or-leave-it offers (see Appendix A).

<sup>24</sup>We use ascending auctions (rather than sealed-bid ones) because they are widely used in the field and, based on previous experimental evidence, easier to understand for bidders.

ties were broken randomly. A bidder who won a unit earned the difference between his value and the auction price.

In the three resale treatments, if the weak bidder won a unit, the resale market immediately started with the same participants from the auction. Two resale treatments involved a take-it-or-leave-it offer where the proposer was determined with 50/50 probability. If the weak (strong) bidder was selected as the proposer, he had the opportunity to offer a buy (sell) price to the other bidder, who could then accept or reject the offer. Neither of these two treatments allowed communication between bidders, and the sole difference involved the amount of information conveyed. In one case, bidders received complete information of the competitor's valuation after the auction; in the other, bidders only knew the distribution of the competitor's valuation.

The third resale treatment relaxed the no communication and one-shot offer constraints by implementing an unstructured bargaining game where both bidders could communicate and simultaneously make offers through a computerized offer board.<sup>25</sup> One posted offer per participant was allowed at a time, but offers could always be changed prior to agreement. Either bidder could accept the offer made by their counterpart and the resale stage terminated once an offer was accepted. Bidders could also send each other messages through anonymous chat. There was a time limit of 3 minutes to reach agreement.<sup>26</sup> As in the incomplete information treatment, bidders only knew the distribution of the competitor's valuation.

In all resale treatments, bidders could exit the resale market without trading at any point of their choosing. If a resale offer was agreed upon, the weak bidder earned the difference between the resale price and his value, and the strong bidder earned the difference between his value and the resale price. If resale failed, both bidders earned 0. Any resale earnings were in addition to the earnings from the auction. The treatments are summarized below.

1. **No Resale:** Subjects only participated in the auction.
2. **Complete Information Resale (Comp Resale):** If the weak bidder won a unit in the auction, each bidder's valuation was revealed to the competitor and one bidder was randomly chosen to make a take-it-or-leave-it offer to the other.
3. **Incomplete Information Resale (Incomp Resale):** This treatment was identical to the complete information resale treatment, except that the competitor's valuation was not revealed to bidders and both participants had a calculator tool to determine the probability that an offer led to negative resale earnings for the responder.

---

<sup>25</sup>While this breaks with design norms of changing one variable at a time, we purposefully chose to advance towards a more realistic resale setting rather than run two additional treatments (one that only allows players to chat and another that only allows them to make multiple offers).

<sup>26</sup>This was not an overly binding constraint. In the bargain treatment we observe 351 resale markets with 44 (12.5%) timing out before agreement was reached. In a large number of the cases, bidders made their final offers with plenty of time remaining on the clock. We conjecture that this is evidence of resale failing because of a holdout strategy, rather than a binding time limit.



4. **Bargain:** After the auction, if the weak bidder won a unit, both bidders were allowed to make and accept offers and to communicate via anonymous computerized chat in an unstructured bargaining game. As in the incomplete information resale treatment, valuations were not revealed and participants had the calculator tool to facilitate decisions.

We conducted 3 sessions for each treatment yielding a total of 12 sessions with 16 participants in each session. The no resale, complete information resale, and incomplete information resale sessions each consisted of 30 periods. Since the resale stage of the bargain treatment required more time, each session of this treatment consisted of 20 periods. To ensure the least amount of changes possible we used the exact same value draws across treatments. In the no resale, complete information resale, and incomplete information resale treatments, the 16 subjects were divided into 2 groups for random rematching of partners in each period, leading to two independent groups in each session. In the bargain treatment, subjects were rematched within the entire group of 16 subjects to minimize the effect of rematching with the same partner under free-form communication. Examining the chat, we find no evidence of collusion or reputation building.

The subjects were students at Florida State University and were recruited using ORSEE (Greiner, 2004). All sessions were conducted at the xs/fs laboratory in March and June, 2011, and October, 2012. The experiment was programmed using Z-tree software (Fischbacher, 2007), and prior to the beginning of the paid periods, all subjects were given instructions which included two examples of bidding behavior and in the resale treatments, examples of resale market outcomes. To ensure subjects' understanding, they were required to correctly complete a computerized quiz before continuing. Payoffs during the experiment were denominated in experimental currency units, ECUs, which transformed into US dollars at the rate of \$0.01 per ECU. Table 3.1 shows the earnings broken down by type and treatment.<sup>27</sup>

	No Resale	Comp Resale	Incomp Resale	Bargain
Weak's Earnings	\$12.98	\$15.84	\$14.25	\$14.66
Strong's Earnings	\$23.09	\$23.14	\$22.52	\$20.42

Table 3.1: Average earnings.

## 4. Experimental Results

In this section, we describe the main results of our experiments. We begin in Sections 4.1 and 4.2 by describing the bidding behavior of strong and weak bidders, respectively. Section 4.3 discusses efficiency and the seller's revenue, and Section 4.4 describes subjects' behavior in the resale market. All data from all periods is included in the analysis, unless explicitly noted.

<sup>27</sup>Subjects were given an endowment of 150 ECUs to begin the experiment from which losses were subtracted and profits were added. There was no subject bankruptcy.

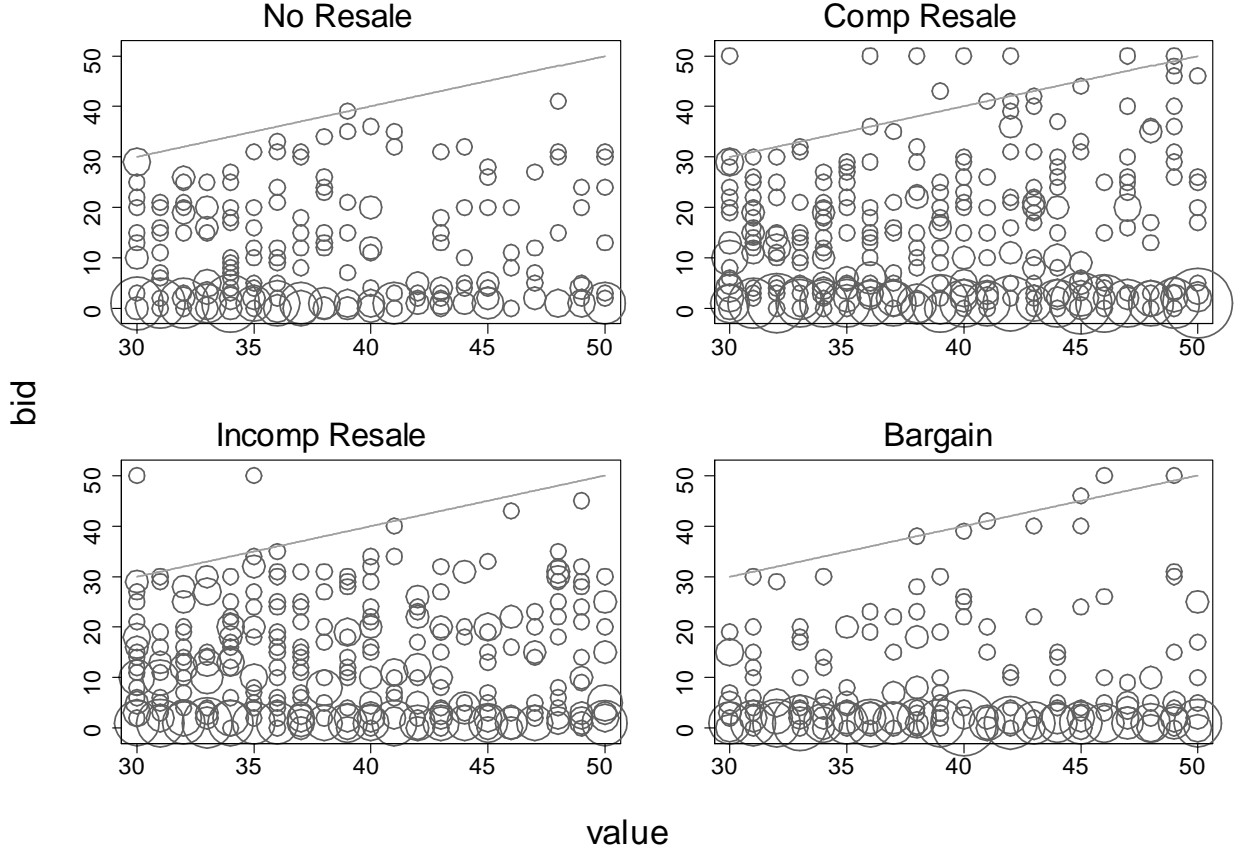


Figure 4.1: **Strong Bidding** – weighted scatterplot of observed bids (dropouts) by strong bidders versus valuations in the four treatments.

#### 4.1. Strong Type Bidding

By Results 1 and 2 in Section 2, without resale the strong bidder should win both units if his value is relatively high (precisely, if  $v_S > 2\mathbb{E}[v_W] = 40$ ), while he should reduce demand otherwise. With resale the strong bidder should reduce demand across all values, regardless of the structure of the resale market or informational conditions.

Figure 4.1 presents weighted scatterplots of the observed strong bidders' bids against per unit value in the four treatments,<sup>28</sup> with the relative frequency of bid/value combinations as the weighting factor. In the no resale treatment, it is apparent that strong bidders dropped out at low prices with higher frequency for values lower than 40. This is evidenced in two ways. First, we have larger clusters of zero bids for values below 40 and second, the number of observed bids is also much higher (showing that strong bidders dropped out first).

The remaining three graphs represent the resale treatments and provide visual evidence

<sup>28</sup>The figure only represents losing bids, since we do not observe a bidder's bid when he wins a unit in an ascending auction.

that strong bidders reduced demand much more often, responding as theoretically predicted in Result 2 to the presence of resale. Not only is the frequency of bids lower than values high throughout the resale treatments, but many of the bids are near the theoretical prediction of 0. The bargain treatment appears to adhere most accurately to the point predictions of the model while stronger deviations from the point predictions are observed in both the complete and the incomplete information resale treatments.

To formally account for unobserved winning bids, Table 4.1 presents marginal effects from panel tobit regressions for strong bidders' bids, where unobserved bids are censored at the auction price at which the weak bidder dropped out.<sup>29</sup> Models 1 and 2 use data from all treatments. The variable  $v_S$  represents the strong bidder's valuation, while  $v_S > 40$  is a dummy indicating when the valuation was higher than 40. Comp Resale, Incomp Resale, and Bargain are treatment dummies indicating the resale treatments, with the no resale treatment serving as the baseline. The variable Period tracks the period of play.

The positive significant coefficient on  $v_S > 40$  across Models 1 and 2 confirms that strong bidders bid higher when their value was higher than 40 in the no resale treatment, implying less demand reduction for bidders with relatively high values.

**Empirical Result 1:** *Without resale, strong bidders bid more aggressively when  $v_S > 40$ .*

Examining the effects of resale, we find partial support for the theoretical predictions. Low-value strong bidders are predicted to reduce demand regardless of the presence of resale, and differences should emerge only for high values. In Model 1, the negative significant coefficients on the treatment variables indicate that in all resale treatments strong bidders bid less aggressively than without resale, even with low values. Including treatment interactions with  $v_S > 40$  in Model 2 demonstrates that the effect continues at high-values, as predicted. However, these effects are weaker for the incomplete information resale treatment. As we will show in Section 4.4, this is consistent with the fact that the resale market is less efficient in the incomplete information resale treatment, thus making it more risky for strong bidders to reduce demand.<sup>30</sup>

**Empirical Result 2:** *With resale, strong bidders bid less aggressively than without resale, principally in the complete information and bargain resale treatments.*

We also find a strong negative effect on Period, suggesting that strong bidders were learning to reduce demand over time. To investigate learning effects, Models 3 and 4 restrict the analysis

<sup>29</sup>This is a censored normal regression model as the censoring point may change in each observation (Wooldridge, 2001). The reported marginal effect =  $\frac{\partial E[bid|bid > price]}{\partial x_k}$ , where  $x_k$  represents the  $k^{th}$  independent variable. The numbers reported in parentheses are bootstrapped standard errors. Models 1 and 2, covering all treatments, include 1646 uncensored bids and 994 right-censored bids (at the auction price). The resale only models, 3 and 4, include 1358 uncensored bids and 562 right-censored bids.

<sup>30</sup>Since strong bidders tended to bid higher in the incomplete information resale treatment than in the complete resale treatment, there is no evidence that they tried to signal lower valuations to weak bidders when valuations were not revealed after the auction, in order to obtain higher profit in the resale market.

Strong Bid	(1) All treatments	(2)	(3) Resale only	(4)
$v_s$	0.313*** (0.0641)	0.306*** (0.0717)	0.252*** (0.0566)	0.254*** (0.0715)
Comp Resale (Comp)	-4.239*** (1.268)	-2.677** (1.355)		
Incomp Resale (Incomp)	-2.361* (1.285)	-1.226 (1.720)	0.945 (0.918)	0.0662 (1.095)
Bargain	-6.636*** (1.649)	-4.865*** (1.609)	-1.834* (0.979)	-1.808* (1.094)
$(v_s > 40)$	7.602** (3.509)	10.26** (4.122)	6.098** (2.994)	6.066* (3.555)
$v_s \times (v_s > 40)$	-0.190** (0.0847)	-0.182** (0.0791)	-0.166** (0.0677)	-0.166* (0.0862)
Period	-0.204*** (0.0271)	-0.208*** (0.0270)		
Comp $\times (v_s > 40)$		-3.930** (1.545)		
Incomp $\times (v_s > 40)$		-2.980* (1.640)	0.896 (1.104)	0.873 (1.040)
Bargain $\times (v_s > 40)$		-4.525*** (1.717)	-0.381 (0.903)	-0.343 (0.872)
Balance			-0.005*** (0.0006)	-0.005*** (0.0006)
$t - 1$ Resale			-2.060*** (0.313)	-2.549*** (0.544)
Incomp $\times t - 1$ Resale				1.334* (0.752)
Bargain $\times t - 1$ Resale				-0.0724 (1.002)
Observations	2,640	2,640	1,920	1,920

Bootstrap standard errors in parentheses

\*\*\* p<0.01, \*\* p<0.05, \* p<0.1

Table 4.1: Marginal effects from panel tobit regressions with the strong bidder's bid as the dependent variable

to the resale treatments, with the complete information treatment serving as the baseline. We include a variable Balance tracking cumulative earnings and a dummy  $t - 1$  Resale which is equal to 1 if the subject participated in a resale market in the previous round. There is a significant and strong negative effect of past experience in resale on bids across all treatments, but this effect is lessened in the incomplete information resale treatments.

In theory, a strong bidder who reduces demand should drop out at zero. Yet any low bid

that is below value or allows the weak bidder to win a unit may be interpreted as demand reduction.<sup>31</sup> Table 4.2 summarizes strong bidders' bids that are lower than 2 and lower than value. In the no resale treatment, there is a larger percentage of low bids when the strong bidder had a value less than 40. The resale treatments had larger fractions of low bids than the no resale treatments, indicating more demand reduction. Low bids occur more frequently in the complete information resale and bargain treatments.

	% of Bids $\leq 2$		% of Bids $< v_S$		% Weak Wins (all periods)		% Weak Wins (omit first 10 periods)	
	$v_S < 40$	$v_S > 40$	$v_S < 40$	$v_S > 40$	$v_S < 40$	$v_S > 40$	$v_S < 40$	$v_S > 40$
No Resale	30%	12%	53%	26%	52%	25%	56%	27%
Comp Resale	37%	43%	76%	72%	77%	72%	87%	79%
Incomp Resale	29%	22%	73%	54%	72%	53%	76%	55%
Bargain	48%	50%	74%	69%	74%	71%	80%	77%

Table 4.2: Relative frequency of demand reduction by strong bidders (out of all auctions).

Since without demand reduction the weak bidder should never win, Table 4.2 also reports the percentage of auctions where the weak bidder won a unit. In the no resale treatment, weak bidders won more often when strong bidders had low values. All resale treatments resulted in weak bidders winning more often than without resale. Omitting the first 10 periods to account for learning, we observe weak bidders winning even more often with resale, particularly in the complete information and bargain treatments.

As a robustness check for the results on demand reduction, we analyze the probability of the strong bidder winning both units in Table 4.3 using probit regressions with standard errors clustered at the level of independent observation. While we only observe actual bids when the bidder drops out, whether or not the strong bidder won both units is always observed. The negative coefficients on all three resale treatment variables and the negative interactions of Comp and Incomp with the dummy indicating higher values provide additional evidence that demand reduction is more prominent with resale. The main difference with the results in Table 4.1 is that demand reduction is now more evident for low values in the incomplete information treatment.

## 4.2. Weak Type Bidding

By Results 1 and 2 in Section 2, the weak bidder should bid up to his valuation without resale, while he should bid more than his valuation in all resale treatments. Figure 4.2 plots weighted scatterplots of weak bidders' bids,<sup>32</sup> with the relative frequency of bid/value combinations as

<sup>31</sup>Of course, dropping out at a strictly positive price may not be an optimal strategy for a strong bidder, because conditional on the auction price being positive, the expected profit from reducing demand may be lower than the expected profit from outbidding the weak bidder. A positive auction price also generates an information spillover between the auction and the resale market.

<sup>32</sup>The graphs for the complete information and bargain treatments contain fewer observations than the other treatments because weak bidders won more often.

	(1)	(2)
S wins 2 units		
$v_s$	0.024*** (0.0059)	0.023*** (0.0057)
Comp Resale (Comp)	-0.334*** (0.0518)	-0.266*** (0.0628)
Incomp Resale (Incomp)	-0.230*** (0.0545)	-0.210*** (0.0774)
Bargain	-0.327*** (0.0358)	-0.263*** (0.0475)
$(v_s > 40)$	0.695*** (0.196)	0.736*** (0.198)
$v_s \times (v_s > 40)$	-0.019** (0.0076)	-0.018** (0.0077)
Period	-0.009*** (0.0018)	-0.009*** (0.0018)
Comp $\times (v_s > 40)$		-0.182** (0.0769)
Incomp $\times (v_s > 40)$		-0.062 (0.0984)
Bargain $\times (v_s > 40)$		-0.196*** (0.0606)
Observations	2,640	2,640
Robust standard errors in parentheses		
*** p<0.01, ** p<0.05, * p<0.1		

Table 4.3: Marginal effects from probit regressions on S winning 2 units.

the weighting factor, and includes a line to indicate bids equal to value — i.e., the weak bidder's theoretical bidding function without resale.

It is clear from the scatterplot that in the no resale treatment the majority of observed bids by weak bidders are equal to value. Quantifying this, we find that the mean absolute deviation of bid from value is 0.80 and 83% of observed bids fall within  $\pm 2$  of value. For a more accurate test of value bidding, we ran panel random effects bid regression results on observed bids for the no resale treatment with standard errors clustered at the independent observation level. We find a constant coefficient of  $-0.172$  ( $p = 0.894$ ) and coefficient on  $v_w$  of  $0.982$  ( $p < 0.001$ ). Supporting the theoretical prediction of value bidding, a joint test on the estimated coefficients cannot reject the null that the constant is equal to zero and the coefficient on the value of the weak bidder is 1 ( $p = 0.881$ ).

**Empirical Result 3:** *Without resale, weak bidders bid up to their valuations.*

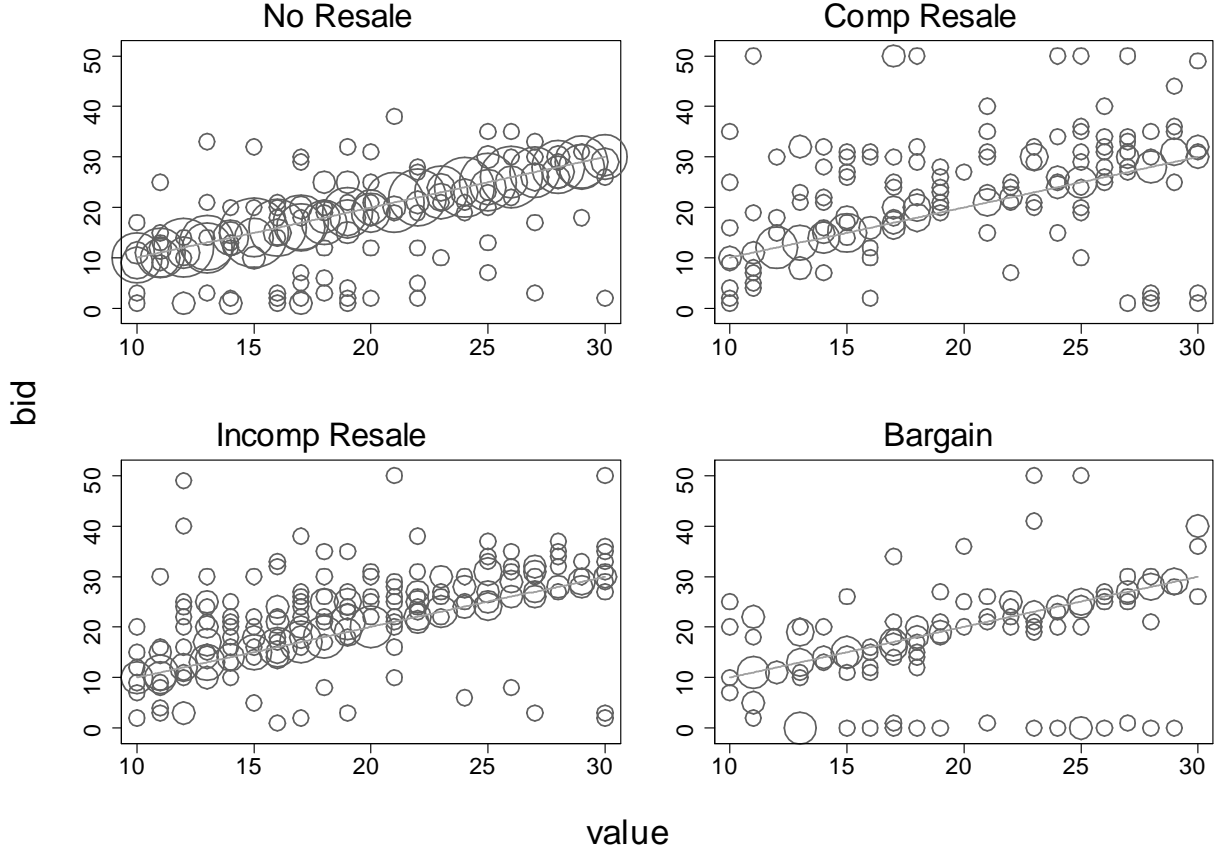


Figure 4.2: **Weak Bidding** – weighted scatterplot of observed bids (dropouts) by weak bidders versus valuations in the four treatments.

It is evident in the remaining scatterplots that the addition of resale changed bidding behavior. In the complete information and incomplete information treatments, the addition of a resale market increased bids by weak bidders. Using the 6 independent session averages per treatment, a Wilcoxon-Mann-Whitney (WMW) test confirms this difference in observed bids between the no resale and complete information resale treatments ( $p = 0.037$ ) and between the no resale and the incomplete information resale treatments ( $p = 0.078$ ).

In the complete information and incomplete information resale treatments, many of the observed bids, while certainly higher than value, are lower than 30 — the lowest possible value of the strong bidder. A plausible explanation is that since weak bidders only had information regarding the competitor’s value distribution, they may not have wanted to risk paying more than strong bidders’ valuations. The final resale treatment, bargain, resulted in the majority of observed bids at value.<sup>33</sup> Bids appear to be less aggressive in this treatment than in other

<sup>33</sup> All bids at 0 and 1 in the bargain treatment were made by a single subject for the duration of the experiment. This bidding behavior is exceptional given the overall pattern of the data and is difficult to rationalize. Nevertheless, this subject’s data is included in all of our graphs and analysis. Our primary results do not change

resale treatments, and a WMW test on session averages confirms no difference in observed bids between the no resale and the bargain resale treatment ( $p = 0.796$ ). However, these scatterplots and tests on observed bids only represent partial results, as they focus on auctions where the weak bidder did not win a unit.

In Table 4.4, we analyze weak bidding behavior through random effects tobit models with bootstrapped standard errors, where unobserved winning bids are censored at the auction price. The weak bidder's valuation is represented by  $v_w$ . The first three models are run on all four treatments, with the no resale treatment serving as the baseline. Model 4 is restricted to the three resale treatments, with the complete information treatment serving as the baseline.<sup>34</sup>

Weak Bid	(1)	(2)	(3)	(4)
	All treatments			Resale only
$v_w$	0.660*** (0.0249)	0.659*** (0.0289)	0.659*** (0.0268)	0.478*** (0.107)
Comp Resale (Comp)	8.794*** (1.998)	8.789*** (2.329)	8.841*** (1.713)	
Incomp Resale (Incomp)	4.614*** (1.153)	4.604*** (1.345)	4.649*** (1.218)	-4.580** (2.099)
Bargain	4.479*** (1.551)	4.423*** (1.690)	4.515*** (1.632)	-4.468* (2.397)
Comp $\times v_w$	-0.210** (0.0983)	-0.211** (0.0990)	-0.210** (0.0943)	
Incomp $\times v_w$	-0.078* (0.0428)	-0.078 (0.0543)	-0.078 (0.0498)	0.145 (0.109)
Bargain $\times v_w$	-0.157** (0.0750)	-0.157** (0.0714)	-0.157** (0.0642)	0.0519 (0.122)
Period		-0.00870 (0.0205)		
Balance			-0.0009 (0.0019)	
$t - 1$ Resale				-0.912 (0.765)
Observations	2,640	2,640	2,640	1,920

Bootstrap standard errors in parentheses

\*\*\*  $p < 0.01$ , \*\*  $p < 0.05$ , \*  $p < 0.1$

Table 4.4: Marginal effects from panel tobit regressions with the strong bidder's bid as the dependent variable.

Models 1-3 demonstrate a strong positive effect on weak bidders' bids when resale is possible, with the exclusion of this subject.

<sup>34</sup> Models 1-3 include 1023 uncensored bids and 1617 censored bids (at the auction price), while Model 4 includes 583 uncensored bids and 1337 censored bids.



regardless of the form, confirming Result 2 and consistent with the results of Georganas (2011) and Georganas and Kagel (2011) for single-object auctions. While all three resale treatments result in speculation by weak bidders, the strength of this effect is strongest in the complete information resale treatment. Model 4 confirms that bids in the incomplete information and bargain treatments are lower than the complete information resale treatment, but this difference is weaker in the bargain treatment. Models 1-3 include interaction effects between value and treatments, and in all three models the significant negative coefficient on  $v_W \times \text{Bargain}$  and  $v_W \times \text{Comp}$  provides robust evidence that in these treatments higher-value weak bidders bid less aggressively than lower-value ones.

**Empirical Result 4:** *Weak bidders bid higher with resale than without. Speculation by weak bidders is highest in the complete information resale treatment.*

Models 2-4 include the behavioral variables. Period tests for general learning effects,  $t - 1$  Resale tests for specific learning effects related to previous experience in a resale market, and Balance tests for earnings effects. In contrast to strong bidders, no significant effects were found.<sup>35</sup>

### 4.3. Efficiency and Seller's Revenue

Following Kagel and Levin (2001), auction efficiency is measured as the ratio between the sum of valuations of the auction winner(s) and the sum of valuations of the strong bidder, which is the highest valuation for each unit. Since strong bidders always won the first unit, auction efficiency is lower than 1 when the weak bidder won the second unit. Similarly, post-resale or final efficiency is measured as the ratio between the sum of valuations of the final holders of the units and the sum of valuations of the strong bidder. Final efficiency is 1 if the weak bidder resold the second unit to the strong bidder; while final efficiency is equal to auction efficiency if resale does not take place.

By Result 3 in Section 2, auction efficiency should be lower with resale than without, while final efficiency should be 1 in the bargain and complete information resale treatments, and higher than without resale. Final efficiency may be lower than 1 in the incomplete information resale treatments because bidders may fail to trade with take-it-or-leave-it offers and incomplete information.

Table 4.5 reports average efficiency, by treatment. No resale resulted in the highest auction efficiency. Pairwise WMW tests on session averages find significant differences in auction efficiency between the no resale treatment and all resale treatments ( $p \leq 0.025$ ). Among the resale treatments, incomplete information resale resulted in the highest auction efficiency.

Resale improved efficiency from the auction allocation to the final allocation, most strikingly when subjects were allowed to bargain or make take-it-or-leave-it offers with complete

---

<sup>35</sup> As a robustness check, we also ran various other specifications that included these behavioral variables interacted with treatments. All other models demonstrated no significant behavioral effects for weak bidders.

	No Resale	Comp Resale	Incomp Resale	Bargain
Auction Efficiency	0.91 (0.121)	0.82 (0.128)	0.86 (0.129)	0.83 (0.131)
Final Efficiency	0.91 (0.121)	0.97 (0.085)	0.93 (0.109)	0.98 (0.066)
Revenue	14.61 (10.062)	11.94 (12.448)	14.05 (11.099)	8.47 (10.567)
Revenue - Weak Wins	8.01 (10.117)	8.64 (11.339)	9.98 (10.387)	5.25 (8.873)
Revenue - Strong Wins	18.81 (7.440)	21.85 (10.181)	21.06 (8.493)	17.22 (9.849)

Table 4.5: Average efficiency and revenue (standard deviations in parentheses).

information, consistent with Result 3.<sup>36</sup> Final efficiency in both the bargain and the complete information resale treatments is higher than without resale. However, resale did not always yield higher final efficiency: no significant difference exists between final efficiency in the no resale and the incomplete information resale treatments ( $p = 0.521$ ).

These results are confirmed by Figure 4.3, that graphs the relative frequency of the strong bidder winning both units in the auction (light gray bars), broken down by value for all treatments. In the no resale treatment (first graph of Figure 4.3), strong bidders won 2 units more often when their value was higher than 40. A Kolmogorov-Smirnov (K-S) test indicates that the observed difference between strong bidders winning when their value was above 40 and below 40 is statistically significant ( $p < 0.001$ ).

It is evident that the presence of resale resulted in the strong bidder winning less often, although this effect is lessened under incomplete information. We find significant differences between the no resale and all resale treatments for both high and low values (K-S,  $v_S < 40$ ,  $p \leq 0.007$ ;  $v_S > 40$ ,  $p < 0.001$ ). There is no significant difference between the complete information and bargain treatments ( $p = 0.264$ ). Between incomplete information and either complete information or bargain treatments, significant differences exist when  $v_S > 40$  ( $p \leq 0.001$ ), but not when  $v_S < 40$  ( $p \geq 0.102$ ).

To show how the allocation changed after the auction, in Figure 4.3 we have overlaid the relative frequencies of the strong bidder holding both units after the resale market (dark gray bars) onto the auction allocation. Resale increased allocative efficiency after the auction. With complete information or bargaining, the second unit was almost always transferred to the strong bidder when the weak bidder won it in the auction, and there is no significant difference between the final allocations in these two treatments (K-S,  $p = 0.485$ ). Resale under take-it-or-leave-it offers with incomplete information also increased allocative efficiency, but the final allocation was similar to the no resale allocation. A K-S test confirms that there is no significant difference between the no resale and the incomplete information resale treatments ( $p = 0.485$ ).

**Empirical Result 5:** *Auction efficiency is lower with resale than without. Final efficiency is*

<sup>36</sup>We find no significant differences in final efficiency between the complete information resale and bargain treatments ( $p = 0.438$ ).

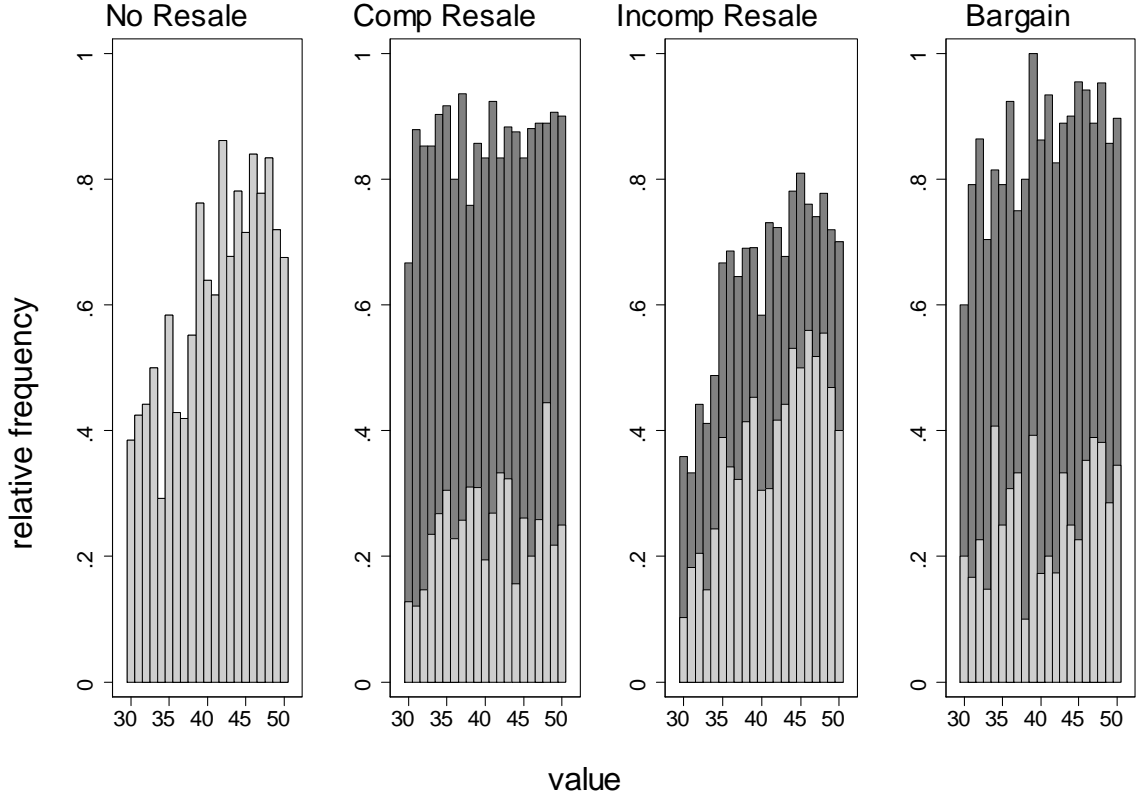


Figure 4.3: Relative frequency of auction allocation (light gray) and final allocation (dark gray) of 2 units to strong bidder, by strong bidders' value.

*lowest in the no resale and incomplete information resale treatments.*

By Result 4 in Section 2, auction revenue should be higher without resale than with resale because resale induces demand reduction which reduces the auction price. Table 4.5 reports average auction revenue per unit sold for each treatment and by the type of the auction winner. The highest overall revenue was achieved in the no resale treatment, but revenue in the incomplete information resale treatment was almost as high as in the no resale treatment.<sup>37</sup> The reason is that weak bidders bid more aggressively with resale, and this increased the seller's revenue when strong bidders chose to win both units in the auction rather than reduce demand.

**Empirical Result 6:** *The seller's revenue without resale is higher than in the bargain treatment, but it is not significantly higher than in the incomplete information and in the complete information resale treatments.*

<sup>37</sup>WMW tests on session averages for revenue find no significant differences between no resale and either complete ( $p = 0.200$ ) or incomplete information resale ( $p = 0.872$ ). By contrast, there are significant differences in revenue between either no resale or incomplete information resale and bargain ( $p \leq 0.070$ ).

Table 4.5 also shows that in all treatments the seller obtained a lower revenue when weak bidders won a unit, although strong bidders had a higher value. This is consistent with the fact that strong bidders tended to reduce demand and bid lower than weak bidders, in order to reduce the auction price.

#### 4.4. Resale Market

In this section, we examine aspects of the resale market that underlie the empirical regularities described previously for the resale treatments.

Table 4.6 provides the relative frequency of successful resale, conditional on the resale market opening. Successful resale took place when both participants agreed to an offer while failure in the resale market was either a result of one of the participants choosing to exit the resale stage or failed agreement.<sup>38</sup> Resale was more successful in the complete information resale and bargain treatments than in the incomplete information resale treatment because of the mix of incomplete information and a take-it-or-leave-it offer mechanism. The last two columns of Table 4.6 report the share of the overall success rates by the type of proposer in the take-it-or-leave-it offer mechanisms and show that the majority of successful offers were made by weak proposers, particularly in the incomplete information resale treatment.

	Successful Resale		
	Overall	Weak Proposer	Strong Proposer
Comp Resale	81.1%	51.83%	48.2%
Incomp Resale	42.2%	62.0%	38.0%
Bargain	79.5%	—	—

Table 4.6: Relative frequency of successful resale (out of all periods in which the weak bidder won a unit).

From an efficiency standpoint, it is important to understand which factors determined a higher probability of successful resale. Table 4.7 provides marginal effects from probit regressions with agreement to final resale as the dependent variable. Standard errors are clustered at the level of independent observation. Models 1 and 2 examine the complete and incomplete information resale treatments, respectively. The variable Offer represents the take-it-or-leave-it offers. Auction Price represents the dropout price from the auction,  $\text{Auction Price} > v_W$  is a dummy indicating when the auction price was greater than the weak bidder's value (i.e., losses at the auction stage for the weak bidder), and  $v_S - v_W$  represents the difference between the strong and weak values to capture the effect of varying asymmetry between bidders. Weak Proposer is a dummy indicating whether the proposer was the weak bidder and Period indicates the round of play.

<sup>38</sup>In the bargain treatment, we observed 72 cases of failed resale (out of 351 resale markets). Of these, 41 were the result of time expiring while the remaining 31 failed because one of the two resale participants chose to exit the stage.

Final Resale Agreement	(1) Comp Resale	(2) Incomp Resale	(3) Bargain Resale
Offer	0.020*** (0.0039)	0.036*** (0.0097)	
Auction Price	-0.004 (0.0035)	0.001 (0.0070)	0.002 (0.0031)
Auction Price > $v_w$	0.064 (0.0632)	0.154* (0.0869)	0.010 (0.134)
$v_s - v_w$	0.005 (0.0032)	0.023*** (0.0054)	0.011*** (0.0016)
Weak Proposer	0.662*** (0.101)	0.708*** (0.151)	
Offer $\times$ Weak Proposer	-0.022*** (0.0052)	-0.032*** (0.0095)	
Auction Price $\times$ Weak Proposer	-0.004 (0.0028)	-0.004 (0.0069)	
Period	-0.002 (0.0021)	0.007 (0.0049)	0.006 (0.0041)
Initial Offer Weak-Strong			-0.011*** (0.0003)
# Offers Made			-0.009** (0.0037)
Observations	534	445	334

Robust standard errors in parentheses

\*\*\*  $p < 0.01$ , \*\*  $p < 0.05$ , \*  $p < 0.1$

Table 4.7: Marginal effects from Probit regressions on resale of unit (final resale agreement), conditional on weak winning.

As expected, an increase in the offer made by a strong proposer as well as a reduction in the offer made by a weak proposer significantly increased the probability of acceptance. We also find a significant and large positive effect of weak bidders assigned to the proposer role on the probability of agreement, arguably because weak bidders were less aggressive in the resale market, as we will show below. Although in theory the profits from the auction should not affect the resale market, in the incomplete information treatment we find some evidence of a strong positive effect when the auction price was higher than the weak bidder's value. The size of the gains from trade  $v_S - v_W$  had little impact under complete information, but significantly increased the probability of successful resale in the incomplete information treatment.

Model 3 considers the bargain treatment taking into account the unstructured process of this mechanism, where we typically observe a series of alternating offers. To measure the initial level of disagreement in a bargaining pair, we include a variable equal to the difference between

the first offers made by strong and weak bidders.<sup>39</sup> We find that each 1 unit increase in initial disagreement is associated with approximately 1% decrease in the probability of successful resale. We also include a variable, # Offers Made, which tracks the total number of offers made by a bargaining pair and find a negative effect on the probability of final agreement. As in the incomplete information resale treatment, higher gains from trade increased the probability of successful resale.

**Empirical Result 7:** *Resale is more likely to succeed when the weak bidder has more bargaining power, with more information in the resale market, larger gains from trade, and a flexible bargaining mechanism.*

Table 4.8 summarizes average resale prices, earnings (measured as the difference between the resale price and the bidder's value), and proposed offers by type of bidder. Resale prices were higher in the complete information resale treatment than either the bargain or the incomplete information resale treatments. WMW tests on the independent session averages for resale prices show significant differences between complete information and incomplete information resale ( $p = 0.054$ ) and between complete information resale and bargain ( $p = 0.020$ ), but no significant difference between incomplete information resale and bargain ( $p = 0.796$ ).

Weak bidders obtained a lower profit than strong bidders in the resale market, but less so with complete information, where profits were closer to equal splits of the resale surplus. Weak bidders earned 48% of the resale surplus in the complete information treatment, 30% in the incomplete information treatment, and 39% in the bargain treatment.<sup>40</sup> Differences in earnings were mainly driven by strong bidders making more aggressive offers in the resale market, especially with incomplete information. Comparing the average offers between the take-it-or-leave-it treatments, strong proposers made significantly lower offers under incomplete than under complete information ( $p = 0.006$ ), while there is no significant difference between the weak proposers' offers ( $p = 0.872$ ).

"Weak proposers were consistently less aggressive than strong proposers in both treatments. However, weak offers were closer to optimal in the incomplete information treatment, and strong offers were higher than optimal in the complete information treatment. In theory, the variance in offers should be higher

Figure 4.4 compares the period averages of actual take-it-or-leave-it resale offers by weak and strong bidders to optimal offers (that maximize the expected profit of the proposer) in the complete and incomplete information resale treatments.<sup>41</sup> Weak proposers were consistently less aggressive than strong proposers in both treatments. However, weak offers were closer to

<sup>39</sup>If agreement was reached with a single offer, this difference is defined as zero.

<sup>40</sup>The resale treatments with take-it-or-leave-it offers are ultimatum games and, in expectation, a bidder should obtain half of the gains from trade in the resale market. It is well-established that experimental tests of ultimatum games often result in substantially different behavior than predicted by theory: on average, offers that are lower than 40% of the bargaining pie are typically rejected (Cooper and Dutcher, 2011). Our results for the complete information treatment most closely conform to the standard results of ultimatum games.

<sup>41</sup>With complete information, the optimal offer by a bidder is equal to the value of its competitor. With

	Resale Price	Weak Earnings	Strong Earnings	Resale Offer Weak / Strong
Comp Resale	29.56 (5.619)	9.45 (5.527)	10.20 (5.749)	32.47/25.45 (4.664) (6.240)
Incomp Resale	27.38 (7.686)	8.74 (7.964)	12.59 (7.635)	32.45/17.93 (6.911) (7.035)
Bargain	27.44 (4.474)	8.35 (5.866)	12.43 (6.559)	-

Table 4.8: Average resale prices, resale earnings, and offers by type (standard deviations in parentheses).

optimal in the incomplete information treatment, and strong offers were higher than optimal in the complete information treatment. In theory, the variance in offers should be higher with complete information than with incomplete information, yet we observe the reverse. This is particularly true for strong bidders who made extremely low offers in the early periods of the incomplete information treatment.

Comparing average resale prices from Table 4.8 to average auction prices (which are equivalent to the seller’s revenue) from Table 4.5 it is clear that, in all treatments with resale, auction prices are lower than resale prices on average. Since resale tends to reduce the seller’s revenue, it may be expected that bidders always prefer auctions with resale. This is not necessarily the case, however, as shown in Table 4.9, which reports average total bidders’ profits — i.e., auction earnings plus resale earnings in each period — by types and treatments. Pairwise WMW tests on session averages find significant earnings differences for weak bidders across all treatments ( $p \leq 0.077$ ) except between the complete information resale and bargain treatments. Weak bidders obtain higher profits when resale is allowed. By contrast, strong bidders’ profits without resale are significantly lower than in the bargain treatment ( $p = 0.070$ ), but are not significantly different than in the complete information and incomplete information resale treatments ( $p \leq 0.631$ ).<sup>42</sup> Therefore, strong bidders obtain higher profits when resale is allowed only when the resale market is sufficiently flexible and efficient, so that they manage to trade with high probability after the auction.

	No Resale	Comp Resale	Incomp Resale	Bargain
Weak’s Profit	4.95 (8.838)	14.47 (14.279)	9.18 (11.709)	15.83 (12.620)
Strong’s Profit	38.64 (16.911)	38.82 (17.979)	36.76 (18.028)	44.62 (17.147)

Table 4.9: Average bidders’ total profits (standard deviations in parentheses).

incomplete information, the optimal offer by a weak bidder with value  $v_W$  is equal to  $25 + \frac{v_W}{2}$ , and the optimal offer by a strong bidder with value  $v_S$  is equal to  $5 + \frac{v_S}{2}$ .

<sup>42</sup>The only other significant difference in the pairwise comparison of overall profits for strong bidders is between incomplete information resale and bargain ( $p = 0.038$ ).

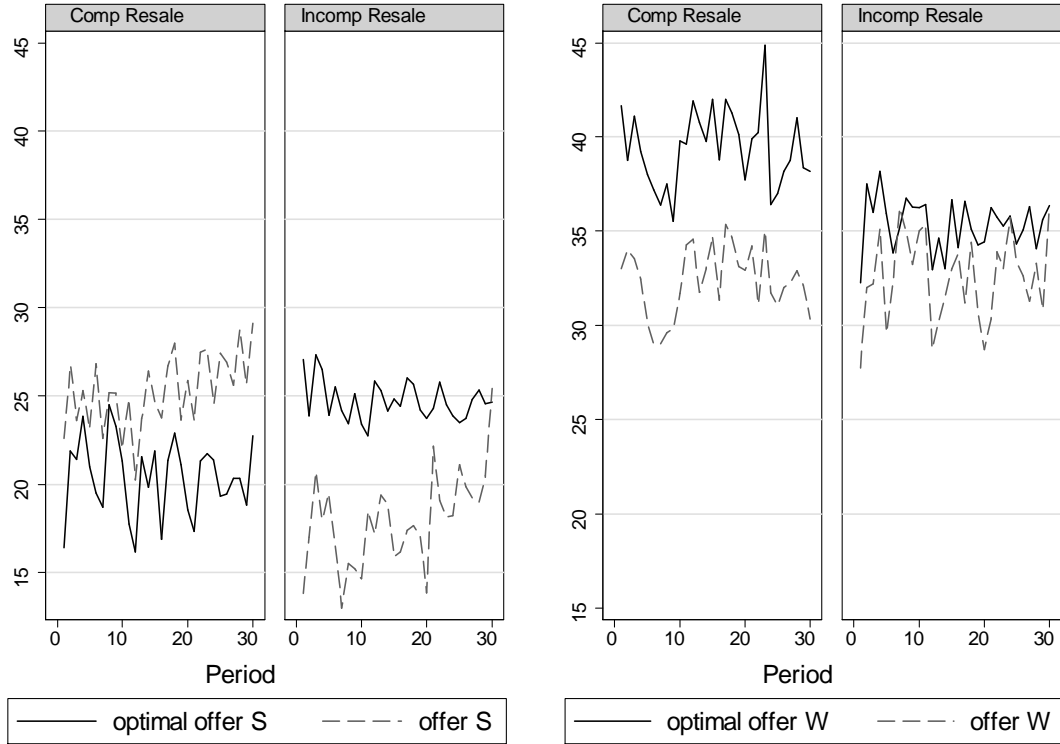


Figure 4.4: Optimal versus actual average offers over time

## 5. Conclusion

The possibility of resale affects bidders' strategies in the auction and the seller's revenue. We use a combination of theory and controlled laboratory experiments to analyze the effects of post-auction resale and asymmetries among bidders in multi-object auctions, with varying information conditions and resale mechanisms.

Our experimental results provide strong qualitative support for the bidding strategies predicted by theory. First, without resale, bidders reduce demand less when they have a relatively higher valuation than competitors. Second, with resale, bidders who expect to sell in the resale market speculate by bidding higher than their valuations, while bidders who expect to buy in the resale market reduce demand much more often than without resale, especially when they have high valuations. So the possibility of resale motivates bidders to bid further away from their values. These results are robust to different resale mechanisms, but the magnitude of the response to resale depends on the properties of the resale market: higher uncertainty about the resale market's outcome reduces speculation and demand reduction.

Although resale increases efficiency after the auction, our analysis shows that the increase in demand reduction due to the presence of resale reduces auction efficiency, and may not



increase final efficiency when resale fails because of incomplete information or a rigid bargaining environment. In any case, the potential efficiency gains induced by resale come at the cost of the seller's revenue. Specifically, a highly efficient resale market reduces revenue because it allows bidders to exploit mutual gains from trade after the auction.

We have used a simplified experimental design to analyze multi-object auctions with resale, an environment which is potentially extremely complex. This was a deliberate choice which allowed us to isolate the response to resale of different types of bidders. Of course, since our experimental design may differ from external environments in a number of ways, our results should be interpreted cautiously. First, in our experiments resale is likely to succeed because subjects know there are gains from trade. In a more realistic environment bidders may be unsure about the presence of gains from trade, or resale may be costly and require significant delays. This would reduce the efficiency of the resale market, and hence the incentive to reduce demand and speculate. Second, weak bidders can win only one unit in our experiments, which simplifies their strategic problem. In actual auctions with resale, however, bidders may also attempt to acquire objects for which they have no intrinsic value — i.e., they may behave as pure speculators. Third, we fixed the number of bidders, while in reality the possibility of resale is likely to affect participation in the auction by making entry attractive for weak bidders. How resale impacts actual entry decisions remains an open empirical question.

## References

- [1] ALSEMGEEST, P., C. NOUSSAIR and M. OLSON (1998), “Experimental Comparisons of Auctions under Single- and Multi-Unit Demand.” *Economic Inquiry*, 36, 87-97.
- [2] AUSUBEL, L., and P. CRAMTON (1998), “Demand Reductions and Inefficiency in Multi-Unit Auctions.” Mimeo, University of Maryland.
- [3] AUSUBEL, L., P. CRAMTON, AND R. DENECKERE (2002), “Bargaining with Incomplete Information,” in *Handbook of Game Theory*, Vol. 3 (ed. by R. Aumann and S. Hart), Amsterdam: Elsevier.
- [4] CALZOLARI, G., and A. PAVAN (2006), “Monopoly with Resale.” *RAND Journal of Economics*, 73(2), 362-375.
- [5] COOPER, D., AND G. DUTCHER (2011), “The dynamics of responder behavior in ultimatum games: a meta-study.” *Experimental Economics*, 14(4), 519-546.
- [6] COPPINGER, V., V. SMITH and J. TITUS (1980), “Incentives and Behavior in English, Dutch and Sealed-bid Auctions.” *Economic Inquiry*, 43, 1-22.
- [7] CRAWFORD, V. (1998), “A Survey of Experiments on Communication via Cheap Talk.” *Journal of Economic Theory*, 78(2), 286-298.
- [8] ENGELMANN, D., and V. GRIMM (2009), “Bidding Behavior in Multi-Unit Auctions – An Experimental Investigation.” *Economic Journal*, 119, 855-882.
- [9] FELTOVICH, N., and J. SWIERZBINSKI (2011), “The Role of Strategic Uncertainty in Games: An Experimental Study of Cheap Talk and Unstructured Bargaining in the Nash Demand Game.” *European Economic Review*, 55(4), 554-574.
- [10] FILIZ-OZBAY, E., K. LOPEZ-VARGAS and E. OZBAY (2015), “Multi-Object Auctions with Resale: Theory and Experiment.” *Games and Economic Behavior*, 89, 1-16.
- [11] FISCHBACHER, U. (2007) “Z-Tree: Zurich Toolbox For Readymade Economic Experiments.” *Experimental Economics*, 10(2), 171-178.
- [12] GARRATT, R., and T. TRÖGER (2006), “Speculation in Standard Auctions with Resale.” *Econometrica*, 74(3), 753-769.
- [13] GARRATT, R., T. TRÖGER and C. ZHENG (2009), “Collusion via Resale.” *Econometrica*, 77(4), 1095-1136.
- [14] GEORGANAS, S. (2011), “English Auctions with Resale: An Experimental Study.” *Games and Economic Behavior*, 73(1), 147-166
- [15] GEORGANAS, S., and J. KAGEL (2011), “Asymmetric Auctions with Resale: An Experimental Study.” *Journal of Economic Theory*, 146, 359-371.
- [16] GOEREE, J., T. OFFERMAN and R. SLOOF (2013), “Demand Reduction and Preemptive Bidding in Multi-Unit License Auctions.” *Experimental Economics*, 16, 52-87.
- [17] GREINER, B. (2004), “The Online Recruitment System ORSEE 2.0 — A Guide for the Organization of Experiments in Economics.” University of Cologne, Working Paper n. 10.
- [18] HAILE, P. (2003), “Auctions with Resale Markets: An Application to U.S. Forest Service Timber Sales.” *American Economic Review*, 91(3), 399-427.

- [19] HAILE, P. (2003), "Auctions with Private Uncertainty and Resale Opportunities." *Journal of Economic Theory*, 108(1), 72-110.
- [20] JEHIEL, P., and B. MOLDOVANU (2000), "Auctions with Downstream Interaction among Buyers." *RAND Journal of Economics*, 31, 768-791.
- [21] JOG, C., and G. KOSMOPOULOU (2014), "Auctions with Resale Opportunities: An Experimental Study." *Economic Inquiry*, 53, 624-639.
- [22] KAGEL, J. (1995), "Auctions: a survey of experimental research," in *The Handbook of Experimental Economics* (ed. by A. Roth and J. Kagel), Princeton University Press.
- [23] KAGEL, J., R. HARSTAD and D. LEVIN (1987), "Information Impact and Allocation Rules in Auctions with Affiliated Private Values: A Laboratory Study." *Econometrica*, 55, 1275-1304.
- [24] KAGEL, J., and D. LEVIN (2001), "Behavior in Multi-Unit Demand Auctions: Experiments with Uniform Price and Dynamic Vickrey Auctions." *Econometrica*, 69, 413-454.
- [25] KAGEL, J., and D. LEVIN (2005), "Multi-Unit Demand Auctions with Synergies: Behavior in Sealed-Bid versus Ascending-Bid Uniform-Price Auctions." *Games and Economic Behavior*, 53, 170- 207.
- [26] KAGEL, J., and D. LEVIN (2011), "Auctions: A Survey of Experimental Research, 1995-2010." forthcoming in *The Handbook of Experimental Economics*, Vol. 2, ed. by A.Roth and J. Kagel, Princeton: Princeton University Press.
- [27] KLEMPERER P. (2004), *Auctions: Theory and Practice*. Princeton, N.J.: Princeton University Press.
- [28] KWASNICA, A., and K.SHERSTYUK (2012), "Multi-Unit Auctions." Mimeo, University of Hawaii.
- [29] LANGE, A., J. LIST and M. PRICE (2011), "Auctions with Resale when Private Values Are Uncertain: Theory and Empirical Evidence." *International Journal of Industrial Organization*, 29, 54-64.
- [30] LIST, J., and D. LUCKING-REILEY (2000), "Demand Reduction in Multi-Unit Auctions: Evidence from a Sportscard Field Experiment." *American Economic Review*, 90(4), 961-972.
- [31] MANKIW, G. (2007). *Principles of Microeconomics*. Thoms South-Western.
- [32] MCCABE, K., S. RASSENTI and V. SMITH (1990), "Auction Institutional Design: Theory and Behavior of Simultaneous Multiple-Unit Generalizations of the Dutch and English Auctions." *American Economic Review*, 80 (5), 1276-1283.
- [33] MILGROM, P. (2004), *Putting Auction Theory to Work*. Cambridge: Cambridge University Press.
- [34] PAGNOZZI, M. (2007), "Bidding to Lose? Auctions with Resale." *RAND Journal of Economics*, 38(4), 1090-1112.
- [35] PAGNOZZI, M. (2009), "Resale and Bundling in Auctions." *International Journal of Industrial Organization*, 27(6), 667-678.
- [36] PAGNOZZI, M. (2010), "Are Speculators Unwelcome in Multi-Object Auctions?" *American Economic Journal: Microeconomics*, 2(2), 97-131.

- [37] ROTH, A. (1995), “Bargaining Experiments,” in *Handbook of Experimental Economics* (ed. by A.Roth and J. Kagel), Princeton University Press.
- [38] ROTH, A., and M. MALOUF (1979), “Game-Theoretic Models and the Role of Information in Bargaining.” *Psychological Review*, 86(6), 574-594.
- [39] ROTH, A., and J. MURNIGHAN (1982), “The Role of Information in Bargaining: An Experimental Study.” *Econometrica*, 50 (5), 1123–1142.
- [40] SARAL, K. J. (2012), “Speculation and Demand Reduction in English Clock Auctions with Resale.” *Journal of Economic Behavior and Organization*, 84(1), 416-431.
- [41] WEBER, R. (1997), “Making More from Less: Strategic Demand Reduction in the FCC Spectrum Auctions.” *Journal of Economics and Management Strategy*, 6(3), 529-548.
- [42] WILSON, R. (1979), “Auctions of Shares.” *Quarterly Journal of Economics*, 94, 675-689.
- [43] WOLAK, F. (2003), “Measuring Unilateral Market Power in Wholesale Electricity Markets: The California Market 1998 to 2000.” *American Economic Review (Papers and Proceedings)*, 93(2), 425-430.
- [44] WOLFRAM, C. (1998), “Strategic Bidding in a Multi-Unit Auction: An Empirical Analysis of Bids to Supply Electricity in England and Wales.” *RAND Journal of Economics*, 29, 703-725.
- [45] WOOLDRIDGE, J. (2001). *Econometric Analysis of Cross Section and Panel Data*. Cambridge, MA: MIT Press.

## A. Appendix A: Resale with Take-it-or-leave-it Offers and Incomplete Information

We show that the main qualitative results of our theoretical analysis also hold if the auction is followed by a resale market where a bidder is randomly selected to make a take-it-or-leave-it offer and bidders' valuations are not revealed to the competitors — i.e., the incomplete information resale treatment. In this case, in contrast to our model, the resale market is not necessarily efficient since bidders may fail to trade. Specifically, we show that there is an equilibrium where bidder  $W$  speculates and bidder  $S$  always reduces demand, which is the equilibrium that maximizes joint bidders' profits. As in our experimental treatment, we assume that  $v_S \sim U[30; 50]$  and  $v_W \sim U[10; 30]$ .

If bidder  $W$  wins a unit in the auction, in the resale market he obtains an expected surplus which is at least equal to  $\frac{1}{2}(30 - v_W)$ . The reason is that with probability  $\frac{1}{2}$  he is selected to make a take-it-or-leave-it offer to bidder  $S$ , and an offer equal to 30 is always accepted. Therefore, bidder  $W$  speculates and bids at least

$$v_W + \frac{1}{2}(30 - v_W) = 15 + \frac{1}{2}v_W$$

for a unit in the auction.

In order to win 2 units in the auction, bidder  $S$  has to outbid bidder  $W$  and, hence, he obtains an expected profit which is at most equal to

$$2[v_S - (15 + \frac{1}{2}\mathbb{E}[v_W])] = 2v_S - 50. \quad (\text{A.1})$$

If instead bidder  $S$  reduces demand and bids zero for the second unit in the auction, in the resale market he obtains an expected surplus which is at least equal to  $\frac{1}{2}(v_S - 30)$ . The reason is that with probability  $\frac{1}{2}$  he is selected to make a take-it-or-leave-it offer to bidder  $W$ , and an offer equal to 30 is always accepted. Hence, by reducing demand in the auction,  $S$  obtains an expected total profit which is at least equal to

$$v_S + \frac{1}{2}(v_S - 30) = \frac{3}{2}v_S - 15. \quad (\text{A.2})$$

Bidder  $S$  always prefers to reduce demand since (A.2) is strictly higher than (A.1).

Because in equilibrium bidder  $S$  reduces demand and allows bidder  $W$  to win: the seller's revenue is equal to zero, the auction allocation of the units on sale is always inefficient, and the final allocation is not necessarily efficient, since offers in the resale market may be rejected due to incomplete information. Moreover, no information on bidders' valuations is transmitted from the auction to the resale market.

In the resale market, the optimal take-it-or-leave-it offer for bidder  $W$  with value  $v_W$  is equal to

$$\arg \max_t \{t \times \Pr[v_S > t] + v_W \times \Pr[v_S < t]\} = 25 + \frac{1}{2}v_W.$$

Similarly, the optimal take-it-or-leave-it offer for bidder  $S$  with value  $v_S$  is equal to  $5 + \frac{1}{2}v_S$ . Hence, the probability of an inefficient final allocation is equal to  $\frac{1}{4}$  (while without resale it is equal to  $\frac{1}{2}$ ).

## B. Appendix B

### B.1. Sample Instructions - Bargain Treatment

Thank you for participating in today's experiment. I will read through a script to explain to you the nature of today's experiment as well as how to work the computer interface you will be using. I will be using this script to make sure that all sessions of this experiment receive the same information, but please feel free to ask questions as they arise. We ask that everyone please refrain from talking or looking at the monitors of other subjects during the experiment. If you have a question or problem please raise your hand and one of us will come to you. I also ask that you please turn off your cell phones.

**General information:** The purpose of this experiment is to study how people make decisions in a particular situation. You will receive \$10 for showing up on time for the experiment. You will also make additional money during today's experiment. Upon completion of the experiment the amount that you make will be paid to you in cash. Payments are confidential; no other participant will be told the amount you make. All amounts in this phase of the experiment are denominated in experimental currency units, ECUs. ECUs will transform into real dollars at the rate of \$0.01 per ECU. These earnings are in addition to the show-up fee. In this experiment, you will be a bidder in a series of auctions. Please hit continue for general instructions. Please do not hit continue again until after I have finished with all instructions for this screen.

In this experiment, we will create a market in which you will act as a bidder in a sequence of auctions. Each auction has two identical units of a hypothetical item for sale. You will be bidding in the auction against one other person. At the end of each auction there will be the possibility of the winner reselling the item to the other person. The person you are matched with to bid against will be randomly chosen at the start of each auction and will therefore be different across auctions. Each auction will always have two bidders: a 1-unit bidder and a 2-unit bidder. The 1-unit bidder can purchase only 1 unit of the item and will be assigned a single value for one (1) unit. The 2-unit bidder can purchase up to 2 units of the item and will be assigned a single value for each of the two (2) units. For both types of bidders, these values represent the value of the good to you - what we will pay you for any items purchased. Please hit continue for information on roles, values, and resale. Again, please do not hit continue until I have finished with all instructions for this screen.

You were randomly assigned a role of 1-unit bidder or 2-unit bidder, which is listed at the top of your screen. The possible values for the 2-unit bidder are the integers between 30 and 50, with all values being equally likely, and the possible values for the 1-unit bidder are the integers between 10 and 30, again all values are equally likely. If you are a 1-unit bidder, you will be bidding against a 2-unit bidder and vice versa. If the 1-unit bidder purchases a unit, they will have the opportunity to resell it to the 2-unit bidder. If the 2-unit bidder purchases a unit, they will not resell it because they have a higher value than the 1-unit bidder. Please press continue again to work with the auction interface. What you should see is a flat example screen. Please do not hit continue until I have finished with all instructions for this screen.

What you should see in front of you is a sample of the screen you will see for this auction. The left side of the screen contains boxes that have instructions and payoffs. On the right side of the screen you will see the primary auction interface. Beside the word "Auction" in the top line, you will see the number of units you can win (called "Units Demanded"). Below that you will see what your value is for a unit in ECUs for this auction (remember your value is what we will pay you for each unit won). Underneath your value, you will see a bid clock. This clock

<p style="text-align: center;"><b>Instructions</b></p> <p>The current time on the bid clock shows what the per unit price is.</p> <p>When the clock reaches the price at which you want to exit the auction, press the "Drop Out" button.</p> <p>The price paid for each unit in the auction will be equal to the first drop out bid placed.</p> <p><u><b>You are a 1-Unit Bidder</b></u></p> <ul style="list-style-type: none"> <li>• You are bidding against one other bidder who can purchase two units. This bidder has the same value for each unit which is between 30 and 50.</li> <li>• The bidder you are bidding against knows that your value for a unit is between 10 and 30.</li> </ul>	<p style="text-align: center;"><b>Auction : 1 Unit Demanded</b></p> <p style="text-align: center;"><b>Your Value for one Unit</b>     25</p> <p style="text-align: center;">Bid Clock:     1.00</p> <p style="text-align: center;"><span style="border: 1px solid red; padding: 2px 5px; color: red;">Drop Out</span></p> <p style="text-align: center; margin-top: 100px;">To exit the auction when the clock hits your drop out price, click the red "Drop Out" button</p>
<p style="text-align: center;"><b>Payoffs</b></p> <p><u><b>If the other bidder drops out before you.</b></u></p> <ul style="list-style-type: none"> <li>• You will win one unit in the auction and the other bidder will win the other unit.</li> <li>• You will earn the difference between your value and the price you paid in the auction.</li> </ul> <p>• After the auction, you will have the opportunity to resell your unit to the other bidder and if you resell, you will also earn the difference between the resale price and your value.</p> <p><u><b>If you drop out first.</b></u></p> <ul style="list-style-type: none"> <li>• You will not win a unit, and your earnings will be zero. The other bidder will win two units.</li> </ul>	

The auction has ended. Please press Continue

Continue

Figure B.1: Sample auction screen (weak bidder).

shows the current price in the auction and will steadily count up. The clock is not increasing now, because this is just an example screen. If this were the actual auction, the clock would be ticking up by 1 ECU per second. Both bidders begin the round “in” the auction. As the price increases on the bid clock, you can click on the “Drop Out” button to drop out of the auction at any point of your choosing. Note that drop out choices are irreversible so as soon as any bidder presses the drop out button, the auction will end and the time on the clock will be the auction price. After the auction, there may be an opportunity for reselling the object.

**Payoffs:** If the 1-unit bidder drops out first, the 2-unit bidder wins both units in the auction and there is no resale because the 2-unit bidder has the highest value. In this case, the 2-unit bidder will earn the difference between their value and the auction price, for each unit. The 1-unit bidder will earn zero. If the 2-unit bidder drops out first, the 1-unit bidder wins one unit, and the 2-unit bidder also wins 1 unit. In this case, each bidder will earn the difference between their value and the auction price for the unit they won. In addition, because the 2-unit bidder has the highest value, the 1-unit bidder will have the opportunity to resell the unit they won in the auction to the 2-unit bidder. Please press continue again to work with the resale interface.

**Resale:** If resale is possible because the 1-unit bidder won 1 unit, both bidders automatically enter the resale stage. What you should see in front of you is a sample of the screen you will see in resale. If you were a 1-unit bidder in the auction, you will always be the seller in the resale stage. If you were a 2-unit bidder in the auction, you will always be the buyer in the resale stage. These roles are now defined by the bolded sentence at the top left of the screen. If you are the buyer, you have the opportunity to purchase the 2nd unit from the seller and if you are the seller, you have the opportunity to sell the unit you won in the auction to the

**You now have the opportunity to sell your unit to the buyer (the other bidder).**

Your value for one unit is 25.

The buyer's value for unit is between 30 and 50.

**Payoffs:**

- If you and the buyer agree to a resale price, you will earn the difference between the agreed upon resale price and your value. The buyer will earn the difference between their value and the resale price.
- If you and the buyer do not agree upon a resale price by the time limit, or either of you choose to exit resale, you will both earn zero in the resale market.

You can use the slider bar below to calculate your profit from various offers.

10

50

<b>If the agreed upon offer is:</b>	45
<b>Your profit will be:</b>	20
<b>The probability (%) that the buyer makes positive profit from the offer:</b> (so the buyer's value is higher than the offer.)	25

Anytime you wish to exit the resale market without agreeing to an offer, click the "Exit Resale" button.

**Exit Resale**

**OFFERS:**

Offers can be changed at anytime.

To make an offer, input the amount into the blue box and click the "Make Offer" button.

Your offer

**Make Offer**

Once an offer has been accepted, the resale market will immediately end.

To accept the buyer's offer to you, click on the offer then click the "Accept" button.

Your offer	Buyer's offer to you
45	30

**Accept**

**Time remaining in resale:** 3477

**CHAT AREA:** You can send messages to the buyer by typing into the blue box and pressing enter.

Figure B.2: Sample resale screen (weak seller).

buyer. Immediately below this, you will see a reminder of your value for the unit and the range of potential values for the other resale participant you are bargaining with. Your value and the other participant's value remain identical to the values you both had in the auction stage. Immediately below this, still on the left side of the screen is the resale payoff information. For resale to occur, both the buyer and seller must agree to a resale offer. If they agree to a resale offer, the seller will earn the difference between the resale price and their value. The buyer will earn the difference between their value and the resale price. If no resale offer is agreed to, both the buyer and seller earn 0 in this stage. Any earnings from the resale stage are in addition to the earnings from the auction.

Resale offers are made at the top right of the screen. To make an offer, type in the price you would like to offer into the blue box and click "Make Offer." Once you make this offer, it will immediately appear in the box below under the label, "Your Offer." Any offers made by the other resale participant to you will also appear in this box on the right hand side. Please input any offer amount into the blue box and press "Make Offer." You should see that your offer box has updated with the offer you input. You should also see the other participant's offer to you once they have made their offer. Please now input another offer and click "Make Offer" to see that your offer has changed. To accept the offer of the other participant, click on their offer, which will highlight in blue and then click "Accept." You can only accept offers made by the other participant. Currently, the Accept button is disabled because this is an example screen, but when either the buyer or seller agree to an offer by pressing this button, the resale stage will immediately terminate. Prior to agreement, offers can be changed at anytime.

You have two tools to facilitate your resale decisions. The first is chat, located at the bottom right hand side of the screen. Messages can be sent to the other participant in this box. Please



type a message now, for example, “hello” and press enter. You will see that your message has popped up and is identifiable by the label, “YOU.” If your practice partner has also sent a message, that message should have popped-up in the box and is identifiable by their role of either BUYER or SELLER. Make sure that you hit enter after you have typed a message for it to be sent. We also ask that throughout the experiment you do not provide identifiable information about yourself to the other participant. In addition to chat, you will also have access to the scrollbar seen on the left side of the screen. You can use the scrollbar to determine your payoff for a given offer. The minimum possible resale offer is 10, and the maximum is 50. You can choose any resale price between these two values by sliding the scrollbar, or clicking on the right and left arrows, which will increase and decrease the resale price. Please move the scrollbar now. You should now see that information has appeared below the scrollbar, which will be automatically updated as you move the scrollbar. The resale offer is given directly below the scrollbar. Below the offer, you are given your resale profit for that given offer. Directly below your profit, you are given the probability that the other participant’s resale profit will be positive for that particular offer. If you would like to exit resale, there is a button at the bottom left of the screen that you can click to choose to exit the resale stage at any time. You will have 180 seconds (3 minutes) to agree to an offer with the other participant. The time will be indicated in the middle of the right side of the screen, above chat. If an offer is not accepted either by you or the other participant before time expires, no resale will occur. Please press Exit Resale to continue.

Please follow along with example 1, as we go through a sample auction. Please note that this example is for explanatory purposes only and is not intended to suggest how you should make decisions. If you are a 1-unit bidder, your value is 25 and if you are the 2-unit bidder, your value is 35. In this example, the 1-unit bidder will drop out first at a price of 20, so the 2-unit bidder (who doesn’t drop out) will win both units in the auction. We will now play this auction out. When you click continue, you will immediately be taken into the auction with the live bid clock. On the next screen, the 1-unit bidder should drop out when the auction price hits 20. The 2-unit bidder should not click the drop out button. Please click continue to enter the practice auction.

(Once in auction screen) You will now see the bid clock ticking up. The 1-unit bidder should press the drop out button once the bid clock has reached a price of 20. The 2-unit bidder should not click the drop out button.

(After 20 seconds and bidder has dropped out.) If you dropped out at a price other than 20, the computer assumed the drop out price was 20 for example purposes. You should now see that the auction has ended because the drop-out button disappeared. You will also be told of the auction price. Please click continue to be taken to the results summary.

You should now see the results screen for this practice auction. The 2-unit bidder won both units in the auction because the 1-unit bidder dropped out first. The 1-unit bidder did not win a unit. Since the 2-unit bidder won both units and has a higher value, there is no resale. Earnings for example 1: Notice that the auction price of the item is equal to the drop out price of 20 made by the 1-unit bidder. The 2-unit bidder won two units. For each unit, the 2-unit bidder’s earnings are the difference between their value, 35, and the auction price, 20, so the 2-unit bidder earns 15 for each unit and the total payoff for both units won is 30. The 1-unit bidder earns zero because they did not win a unit. Please click continue as we will now go through an example where the 2-unit bidder drops out first.

Example 2: Recall, if you are a 1-unit bidder your value for this example is 25 and if you are a 2-unit bidder your value is 35. In this example, the 2-unit bidder will drop out first at a

price of 20, so the 1-unit bidder (who doesn't drop out) will win one unit in the auction and the 2-unit bidder will win the other unit. We will now play this auction out. When you click continue, you will be immediately taken into the auction with the live bid clock. On the next screen, the 2-unit bidder should drop out when the auction price hits 20. The 1-unit bidder should not click the drop out button. Please click continue to enter the next practice auction.

(Once in auction screen) Remember, the 2-unit bidder should try to drop out at a price of 20. The 1-unit bidder should not click the drop out button.

(After 20 seconds and bidder has dropped out) Again, if the 2-unit bidder dropped out at a price different from 20, the computer assumed a drop out of 20 for example purposes. The auction is now over, and since the 2-unit bidder dropped out first, the 2-unit bidder won one unit and the 1-unit bidder won one unit. Because the 2-unit bidder has the highest value, there will be a resale stage where the 1-unit bidder will have the opportunity to resell the item to the 2-unit bidder, but first you will be taken to an auction summary screen. Please click continue to be taken to the pre-resale auction results summary.

Both bidders won a unit in the auction and paid a price equal to the 2-unit bidder's drop out price of 20. The 1-unit bidder earned the difference between their value, 25 and the price 20, for auction profit equal to 5. The 2-unit bidder earned the difference between their value 35 and the price paid in the auction, 20, for auction profit equal to 15. This pre-resale results screen will also remind you of your role in resale. The 1-unit bidder is always the seller in the resale market, while the 2-unit bidder is always the buyer. Please click continue to be taken to resale stage.

Assume in the resale stage that both resale participants agree to a resale price of 32. To see how accepting an offer works, please input an offer of 32 and click "Make Offer." Once the other participant has input a price of 32, you will see that update as well. To agree to the offer made by the other participant, click on the offer given. You will know you have selected the offer once it highlights in blue. During the actual paid resale games, you do not have to both input the same offer for resale agreement; this is only for practice purposes. Please note that either role can accept and make offers, and it is only necessary for 1 offer to be made and accepted for resale to take place. After selecting the offer, click the "Accept" button. Once an accept decision is made, resale ends and you should be now taken to the results screen.

You should now see the results screen which summarizes your auction profit at the top and your resale profit at the bottom. The seller's resale profit is 7, which is the difference between the resale price, 32, and their value, 25. The buyer's resale profit is 3, which is the difference between their value, 35, and the resale price, 32. Total earnings are equal to auction profit plus resale profit.

**Last informational points:** Note that it is possible to lose money in the auction or in resale. The 2-unit bidder loses money if they purchase a unit at a price that is higher than their value. The 1-unit bidder loses money if they purchase a unit in the auction but the resale price is lower than the auction price. You will all begin this phase of the experiment with a balance of 150 ECUs. This balance will increase as you make profits and decrease when you make losses. Should you lose enough money that this balance becomes negative; you will be reset with your initial balance once, and continue participating. If you go bankrupt a second time, you will be removed from the experiment and paid your show-up fee only. Ties: If both bidders dropped out at the exact same time, the computer will randomly select a winner to break the tie. Random Groups: You will be randomly re-assigned to a new group each period. There will always be two people in your group, and the other bidder will be the opposite role. At some point, because of the software, we may have a group finish before another. This does not imply any advantage

in payments and we ask that you please wait patiently for the others to finish. Please press Continue.

We are now about to take a short quiz to ensure you understand the instructions. When you have finished the quiz, please press continue again to check your answers. If you have an incorrect answer for one of the questions, a pop-up will notify you which question was answered incorrectly. Please correct your incorrect answer and hit continue again until all questions have been answered correctly. Once everyone has completed this quiz, the experiment will continue.

General Quiz on Instructions

Auction Rules and Payoff

You are a 1-Unit bidder.

If the other bidder drops out **before you**, you will win one unit in the auction and earn your value minus the auction price.

If you resell your unit, you will also earn the difference between the resale price and your value.

If you **drop out first**, you will not win a unit, and your earnings will be zero.

1. Suppose your value for a unit is 25, if you drop out first at a price of 20, your earnings will be

0

2. Suppose your value for a unit is 25 and the other bidder drops out before you at a price of 20, your earnings from the auction will be

5

3. Suppose your value for a unit is 25 and you win a unit. If you resell it at a price of 30, your earnings from resale will be

5

4. If you win one unit and the price resulting from the auction is above the resale price, will your total earnings be negative?

☒ Yes

☐ No

Please click "Continue" when ready.

Continue

Figure B.3: Weak quiz.

(After Quiz) Are there any questions? We are about to begin the actual auctions that you will be paid for. Before each auction round, you will see this pause screen which will inform you of your value for the next round. You will now begin the paid rounds. You are participating at your own pace. Please follow the on-screen instructions. Please also make sure that when a continue button is available, you click it whenever you are ready so the experiment can continue.



Figure B.5: Auction screenshot, no resale treatment — weak bidder.

Figure B.6: Auction screenshot, comp resale and incomp resale — strong bidder.

Remaining Time [sec]: 107

**You won 1 unit in the auction, because the other bidder dropped out first**

Your profit in the auction is: 11

**Resale Market:** you now have the opportunity to resell your unit to the other bidder who has the highest value.

**You have been randomly selected to offer a resale price.**

Your Value for One Unit: 17

The other bidder's value for one unit is between 30 and 50.

If your offer is accepted by the other bidder, you will earn the difference between your offer and your value. The other bidder will earn the difference between their value and your offer.

If your offer is not accepted by the other bidder, you will earn zero. The other bidder will also earn zero.

You can use the slider bar below to test out various resale prices.

10

50

Your resale price offer is: 37

The probability (%) that the other bidder obtains positive profit if they accept the offer.  
(so the other bidder's value is higher than the offer): 65

Your profit if the other bidder accepts the offer = resale price - 17: 20

Click **Make Offer** after you have selected your resale price.

**Make Offer**

If you do not want to participate in resale, check the "No Offer" box to immediately exit this screen. Your resale earnings will be zero. ☐ No Offer

Figure B.7: Resale screenshot, incomp resale — weak proposer.

Remaining Time [sec]: 64

**You won 1 unit in the auction, because you dropped out first**

Your profit in the auction is: 35

**Resale Market:** you now have the opportunity to purchase one unit from the other bidder who has the lowest value.

**The other bidder has been randomly selected to offer a resale price.**

Your Value for One Unit: 41

The other bidder's value for one unit is between 10 and 30.

If you accept the offer of the other bidder, you will earn the difference between your value and the offer. The other bidder will earn the difference between the offer and their value.

If you do not accept the offer of the other bidder, you will earn zero. The other bidder will also earn zero.

---

The resale price offer of the other bidder is: 37

Your profit if you accept the offer = 41 - resale price: 4

If you agree to the resale price click **Accept Offer**. If you do not accept the offer, click **Reject Offer**.

**Accept Offer** **Reject Offer**

Figure B.8: Resale screenshot, incomp resale — strong responder.